INDEPENDENCE GROUP NL

PETER BRADFORD, MANAGING DIRECTOR AND CEO

Australian Nickel Conference







Cautionary statements & disclaimer



- This presentation has been prepared by Independence Group NL ("IGO") (ABN 46 092 786 304). It should not be considered as an offer or invitation to subscribe for or purchase any securities in IGO or as an inducement to make an offer or invitation with respect to those securities in any jurisdiction.
- This presentation contains general summary information about IGO. The information, opinions or conclusions expressed in the course of this presentation should be read in conjunction with IGO's other periodic and continuous disclosure announcements lodged with the ASX, which are available on the IGO website. No representation or warranty, express or implied, is made in relation to the fairness, accuracy or completeness of the information, opinions and conclusions expressed in this presentation.
- This presentation includes forward looking information regarding future events, conditions, circumstances and the future financial performance of IGO. Often, but not always, forward looking statements can be identified by the use of forward looking words such as "may", "will", "expect", "intend", "plan", "estimate", "anticipate", "continue" and "guidance", or other similar words and may include statements regarding plans, strategies and objectives of management, anticipated production or construction commencement dates and expected costs or production outputs. Such forecasts, projections and information are not a guarantee of future performance and involve unknown risks and uncertainties, many of which are beyond IGO's control, which may cause actual results and developments to differ materially from those expressed or implied. Further details of these risks are set out below. All references to future production and production guidance made in relation to IGO are subject to the completion of all necessary feasibility studies, permit applications and approvals, construction, financing arrangements and access to the necessary infrastructure. Where such a reference is made, it should be read subject to this paragraph and in conjunction with further information about the Mineral Resources and Ore Reserves, as well as any Competent Persons' Statements included in periodic and continuous disclosure announcements lodged with the ASX. Forward looking statements in this presentation only apply at the date of issue. Subject to any continuing obligations under applicable law or any relevant stock exchange listing rules, in providing this information IGO does not undertake any obligation to publically update or revise any of the forward looking statements or to advise of any change in events, conditions or circumstances on which any such statement is based.
- There are a number of risks specific to IGO and of a general nature which may affect the future operating and financial performance of IGO and the value of an investment in IGO including and not limited to economic conditions, stock market fluctuations, commodity demand and price movements, access to infrastructure, timing of environmental approvals, regulatory risks, operational risks, reliance on key personnel, reserve and resource estimations, native title and title risks, foreign currency fluctuations and mining development, construction and commissioning risk. The production guidance in this presentation is subject to risks specific to IGO and of a general nature which may affect the future operating and financial performance of IGO.
- Any references to IGO Mineral Resource and Ore Reserve estimates, except the Nova Ore Reserve should be read in conjunction with IGO's 2016 Mineral Resource and Ore Reserve announcement dated 14 October 2016 and lodged with the ASX, which are available on the IGO website.
- All currency amounts in Australian Dollars unless otherwise noted.
- · Cash Costs are reported inclusive of Royalties and after by-product credits on per unit of payable metal basis, unless otherwise stated
- IGO reports All-in Sustaining Costs (AISC) per ounce of gold for its 30% interest in the Tropicana Gold Mine using the World Gold Council guidelines for AISC. The World Gold Council guidelines publication was released via press release on 27th June 2013 and is available from the World Gold Council's website.
- Underlying EBITDA is a non-IFRS measure and comprises net profit or loss after tax, adjusted to exclude tax expense, finance costs, interest income, asset impairments, depreciation and amortisation, and once-off transaction costs.
- Underlying NPAT comprises net profit (loss) after tax adjusted for; post tax effect of acquisition and integration costs, and impairments.

Investment highlights

Australian diversified mining company (ASX:IGO)



QUALITY DIVERSIFIED ASSETS

- Three operating mines in Western Australia
- Diversified portfolio with exposure to gold, nickel, zinc, copper, cobalt and silver
- Focus on high-margin assets that deliver cash flow thru the commodity price cycle

LEADING GROWTH PORTFOLIO

- Commissioning the world-class Nova nickel, copper and cobalt Project
- Process plant expansion completed at Tropicana Gold Mine
- Unlocking step change to Tropicana through resource extension drilling and Long Island Study
- Controlling ground position in three emerging belt scale exploration opportunities

STRONG AND CONSISTENT OPERATIONAL PERFORMANCE

- Focus on operational excellence to optimise and maximise our assets
- Track record of delivery and value creation
- Proven and experienced management team and Board with disciplined approach

IGO assets

igo

Consistent high-margin production with platform for growth







DISCOVERY

PROJECT DEVELOPMENT

OPERATIONS

- Generative exploration to deliver organic growth
 - Albany Fraser/ Tropicana
 - Lake Mackay
 - Bryah Basin
- Brownfields exploration to deliver scale and mine life extensions

- Commissioning of the world-class Nova Ni-Cu-Co Project
- Tropicana Long Island Study likely to deliver material stepchange to the Tropicana Gold Mine
- Tropicana (Au)
- Long (Ni)
- Jaguar (Zn- Cu)

A leading Australian growth platform

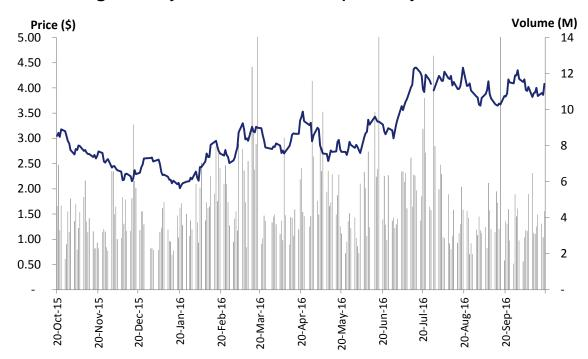
Market profile

Strong domestic institutional support + growing international profile

igo

Corporate Structure

- Shares on issue: 587M
- Share price 52 Week Range:
 - Low A\$1.98 20 January 2016
 - High A\$4.49 14 July 2016
- Share price: A\$4.08⁽¹⁾
- Average Daily Volume: 4.6M per day over 3 months



- 1) As at market close 19 October 2016
- 2) As at 19 September 2016

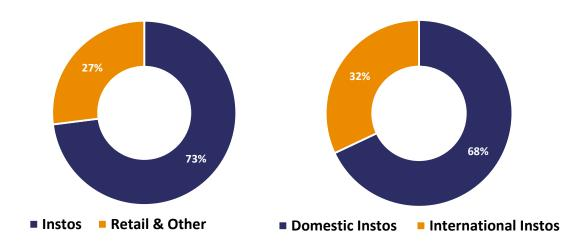
Share Ownership



Mark Creasy	17%
Van Eck	12%
FIL Limited	10%
Australian Super	6%
Ausbil	5%

Institutional Ownership⁽²⁾

Australia	69%
USA & Canada	19%
UK & Europe	3%
> Rest	9%



Balance sheet and funding

Strong balance sheet with pro-forma net cash of A\$50M



Pro-forma cash of A\$325M⁽²⁾



Nova Plant construction complete⁽³⁾

Debt drawn of A\$271M⁽¹⁾



Nova Ore commissioning underway⁽³⁾

A\$279M undrawn debt facilities⁽¹⁾



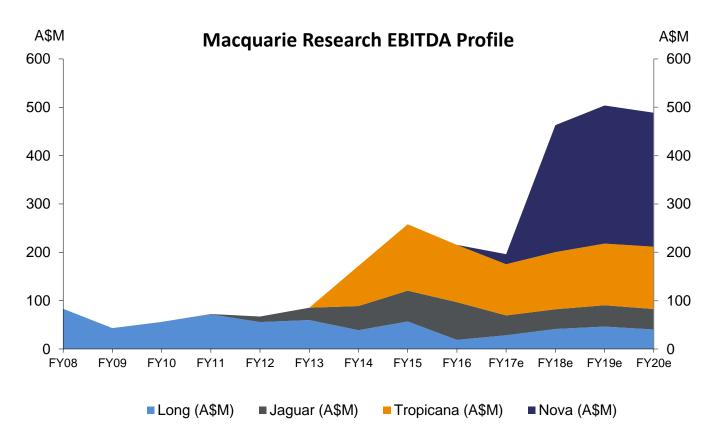
Tropicana mill expansion to 7.5Mtpa

- 1) Refer ASX release 27 July 2016 June 2016 Quarter Results Presentation
- Comprises \$46M at 30 June 2016 (see ASX release 27 July 2016 June 2016 Quarter Results Presentation) and A\$274M raised from Institutional Placement and Share Purchase Plan (see ASX releases dated 28 July 2016 and 26 August 2016)
- 3) For further information see ASX release 17 October 2016 Ore Commissioning commences ahead of schedule at Nova Project



IGO portfolio on a page

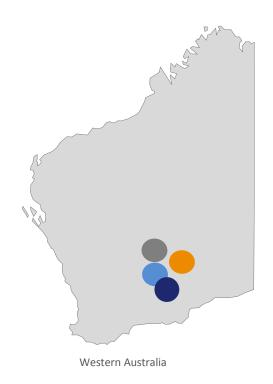
Strong platform of growth





- Development of the world class Nova Project
- Optimising Nova and reducing operating risks
- Tropicana process plant expansion to lift throughput rate +21%





- Tropicana Long Island Study to provide potential for a step change reduction in mining costs
- Committed to exploring a portfolio of brownfields and greenfields exploration projects
- Exploring belt scale opportunities for tier one assets

Source Data: Macquarie Research

World class Ni-Cu-Co project

Overview	IGO 100% magmatic Ni – Cu 1.5Mtpa underground mine Process plant complete Ore commissioning underway	
Resource 30 June 2016 ⁽¹⁾ Reserve 30 June 2016 ⁽¹⁾	325,000t Ni, 134,000t Cu 275,000t Ni, 112,000t Cu	
Production Guidance FY17	9,000 to 10,000t Ni, 3,900 to 4,400t Cu	
Operating Cost Guidance FY17	A\$4.00 to 4.50/lb	
Initial Capital Remaining	A\$140 to 150M (including working capital) ⁽²⁾	
Capital Guidance FY17	Sustaining A\$3 to 5M	Development A\$22 to 25M
Exploration Budget Guidance FY17	A\$3.5 to 4.5M	

- IGO has delivered 51% improvement in NPV since acquisition⁽³⁾
- Acceleration of Bollinger development
- Process plant commissioning underway
- Significant near mine and regional exploration potential



- Resources shown are inclusive of Reserves, For further information on Mineral Resources and Ore Reserves refer to ASX release dated 14 October 2016
- As at 30June 201
- For further information see ASX release 21 July 2016 Accelerated Bollinger Decline at Nova Project

igo

Ore commissioning commenced four weeks ahead of schedule

- Preliminary operating guidance for Nova provided through to FY19
- Additional opportunities exist to improve mining production and processing rates
- These further enhancements will be pursued following commissioning and ramp up

	Units	FY17 ⁽¹⁾	FY18	FY19
Nickel Production	tonnes	9,000 to 10,000	27,000 to 30,000	27,000 to 30,000
Copper Production	tonnes	3,900 to 4,400	12,000 to 13,000	12,000 to 13,000
Cobalt Production	tonnes	280 to 320	900 to 1,000	900 to 1,000
Cash costs (real) ⁽²⁾	A\$/lb Ni	4.00 to 4.50	1.50 to 2.00	1.50 to 2.00
Remaining Initial Capital Cost ⁽³⁾	A\$M	140 to 150	0	0
Sustaining Capex	A\$M	3 to 5	25 to 30 ⁽⁴⁾	5 to 7 ⁽⁴⁾
Development Capex	A\$M	22 to 25		
Exploration expenditure	A\$M	3.5 to 4.5		



Flotation at Nova 14 October 2016

¹⁾ FY17 excludes production achieved during commissioning

²⁾ Cash costs includes C1 cash costs + royalty per pound of payable nickel (after by-product credits)

Remaining Initial Capital Costs includes the key capital activities (outstanding from the \$443M Project Capital Costs) outlined in the company's 28 June 2016 release titled "First Ore Mine in Development at Nova" including but not limited to capital on, the power station, plant piping/electronical, past plant and decline development. The amount also includes capital required for the Bollinger Decline as outlined in this ASX release

⁴⁾ Sustaining capex includes Development capex

Significant value unlocked with improved mining flexibility

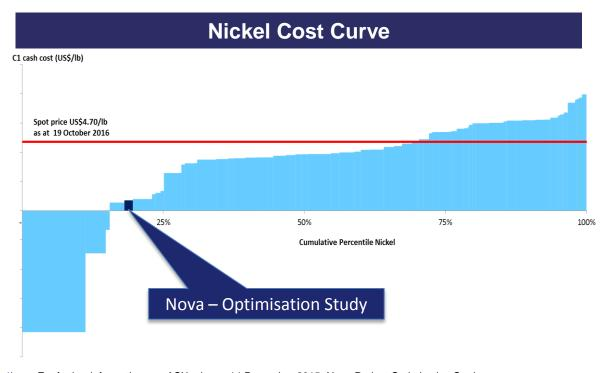
igo

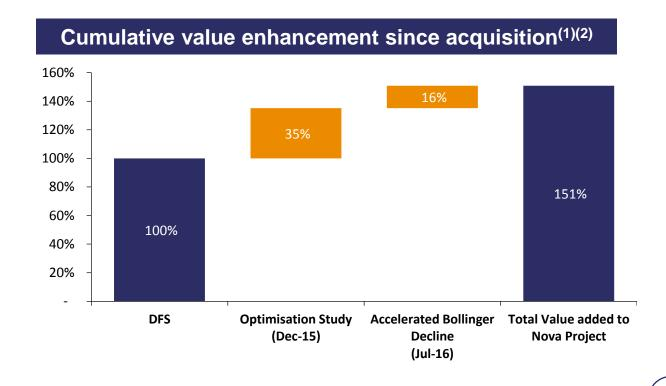
Further value unlocked at Nova through

- Optimisation Study, December 2015⁽¹⁾
- Accelerated Development of Bollinger, July 2016⁽²⁾

A cumulative 51% increase in NPV relative to the DFS unlocked through:

- Improved mining schedule and sequencing to prioritise higher-value ore early in the mine life
- Accelerated ramp-up to fill the processing plant earlier
- Capturing current contracted rates and forecast operating cost structure



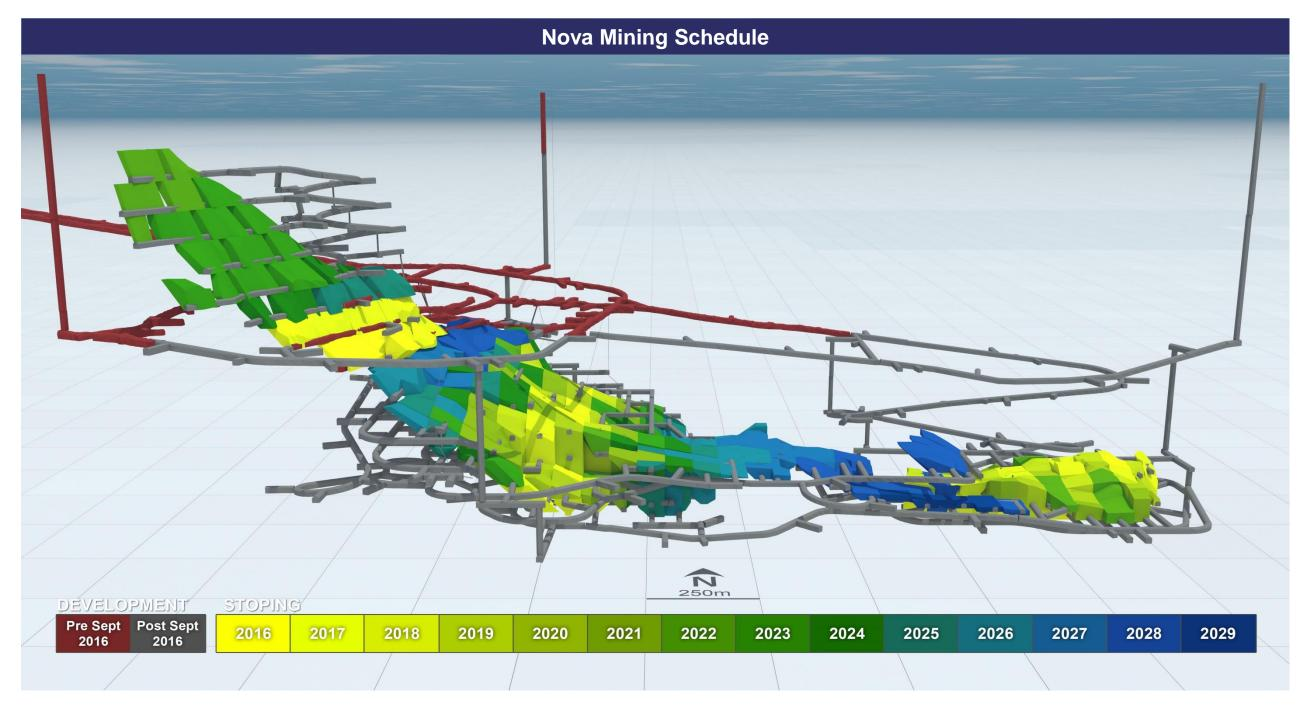


¹⁾ For further information see ASX release 14 December 2015, Nova Project Optimisation Study

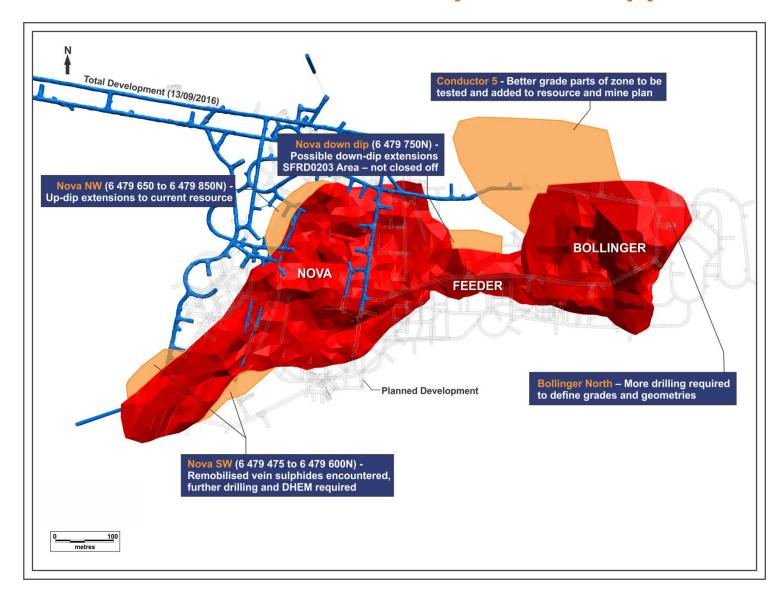
²⁾ For further information see ASX release 21 July 2016, Accelerated Bollinger Decline at Nova Project

Accelerated development of the Bollinger Decline

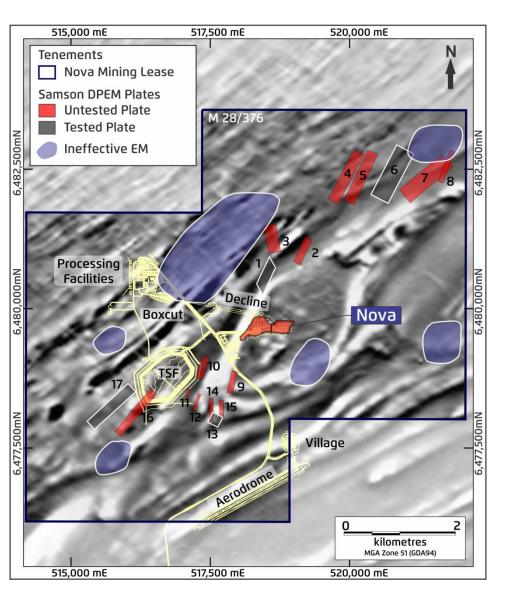




In mine and brownfields exploration opportunities



- Areas identified and prioritised for in mine exploration
- Potential to extend known Mineral Resources



- Untested geophysical targets
- Some areas require additional work to define targets



igo

High grade underground nickel on the Kambalda dome

Overview	IGO 100% high-margin underground nickel Average grade project to date of 3.8% Ni Consistent low cost producer
Resource 30 June 2016 ⁽¹⁾	66,000t Ni
Reserve 30 June 2016 ⁽¹⁾	14,000t Ni
Production Guidance FY17	7,400 to 8,200t Ni
Operating cost Guidance FY17	A\$3.50 to 3.90/lb
Capital Guidance FY17	A\$1M
Exploration Budget Guidance FY17	A\$2 to 3M

- Operations focused on open stope mining delivering better productivity and lower costs
- High margin mine
- Recommenced in-mine exploration

^{372,000}mE 376,000mE ocation Map kilometres DURKIN WA (100,000t Ni) Long North Target Geraldton Kalgoorlie Perth ! Long Long Kambalda Dome Moran Victor South McLeay Fisher Noran Extension Target **McLeay Extension** IGO Tenure (100%) Target Goldfields Royalty Area LUNNON Paringa Basalt Nickel Shoots (130,000t Ni) Granite Black Flag Group Kapal Slate Kambalda Komatite Devonian Consols Basalt 🥢 Faults Lunnon Basalt 372,000mE

Resources shown are inclusive of Reserves, For further information on Mineral Resources and Ore Reserves refer to ASX release dated 14 October 2016

igo

VMS Corridor with cluster of orebodies

Overview	IGO 100% High grade Underground Cu – Zn VMS		
Resource 30 June 2016 ⁽¹⁾ Reserve 30 June 2016 ⁽¹⁾	51,000t Cu, 256,000t Zn & 13.1Moz Ag 16,000t Cu, 137,000t Zn & 6.7Moz Ag		
Production Guidance FY17	39,000 to 43,000t Zn in concentrate 4,600 to 5,100t Cu in concentrate		
Operating cost Guidance FY17	Payable Cash cost A\$0.70 to 0.80/lb Zn		
Capital Guidance FY17	Sustaining Development A\$8 to 9M A\$12 to 13M		
Exploration Budget Guidance FY17	A\$3 to 4M		

- Record mining and milling rates since project inception achieved in FY16
- Bentley Mineral Resources open down plunge
- Opportunities to extend and test new areas of prospective stratigraphy identified

Jaguar Wilson Creek «Kalgoorlie **Granitic Gneiss** Kent Bore Mafic/Intermediate package Ultramafic/mafic package Mine / prospect Prospective Stratigraph Approx 6km

¹⁾ Resources shown are inclusive of Reserves, For further information on Mineral Resources and Ore Reserves refer to ASX release dated 14 October 2016

Tropicana Gold Mine

One of Australia's leading open-pit gold mines

Overview	JV IGO 30% with AngloGold Ashanti 70% Open pit with potential for expansion 7+ years current LOM		
Resource 30 June 2016 ⁽¹⁾ Reserve 30 June 201) ⁽¹⁾	7.5Moz (100%) 2.4Moz (100%)		2.2Moz (30%) 0.7Moz (30%)
Production Guidance FY17	(100%) 390 to 430koz pa		(30%) 117 to 129koz pa
Operating cost Guidance FY17	Cash cost A\$850 to 950/oz		All-in Sustaining cost A\$1,150 to 1,250/oz
Capital Guidance FY17	Sustaining A\$2 to 3M	Improvement A\$2 to 3M	Waste Stripping A\$29 to 36M
Exploration Budget Guidance FY17	A\$6 to 8M (30%)		


- Converted to gas power generation in January 2016
- Plant expansion nearing completion from 5.8Mtpa to 7.5 Mtpa processing rates
- Resource drilling identifying significant extensions to mineralisation
- Long Island Study targeted at delivering material step-change opportunities⁽²⁾



²⁾ For further information see ASX release 25 July 2016 - Tropicana - Delineation of new high-grade shoot





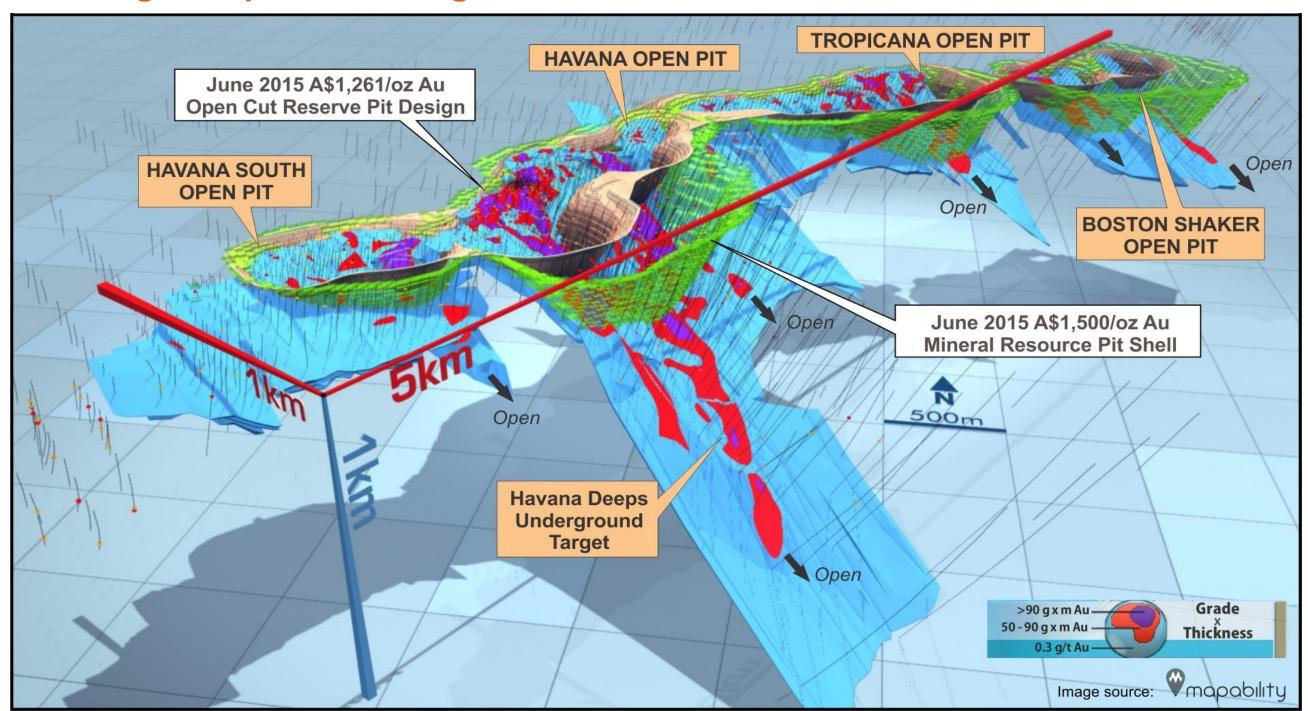


Tropicana pits





Four contiguous pits extending over a five kilometre strike

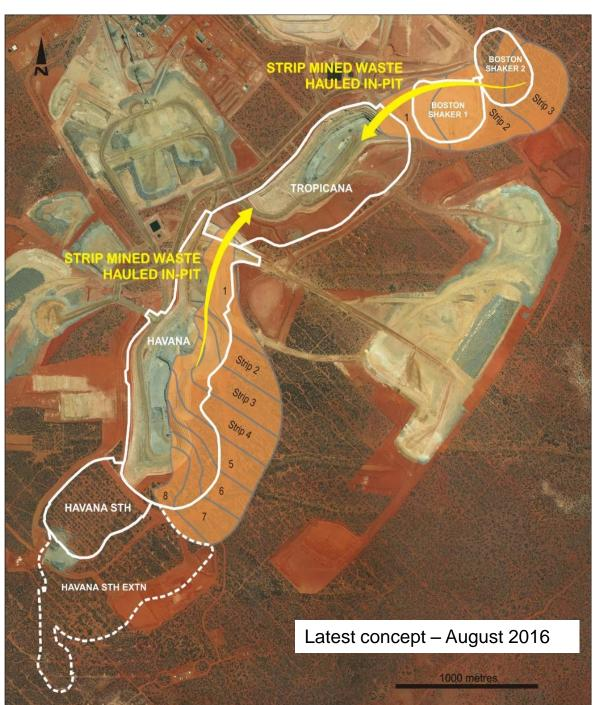


Tropicana near mine exploration





Long Island Study mining concept

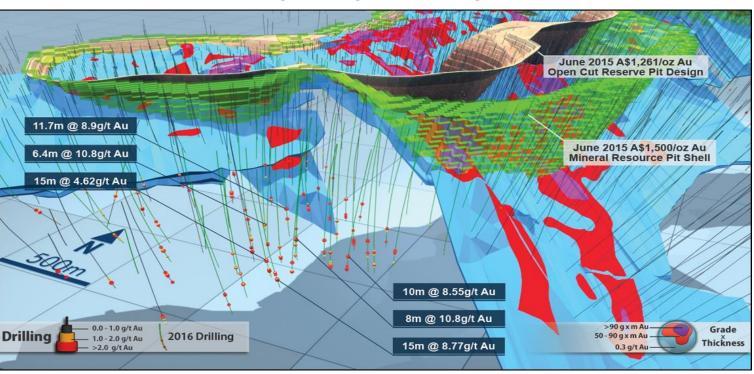


100km drilling completed beneath existing pits

- Positive results at Boston Shaker, Havana and Havana South
- New high grade shoot at Havana South

Long Island study targeting step change to mine life

- Based on strip mining and in-pit dumping of waste
- Ore Reserve and Technical Study to be completed end-CY16
- Expect to be self funding through operating cash flow



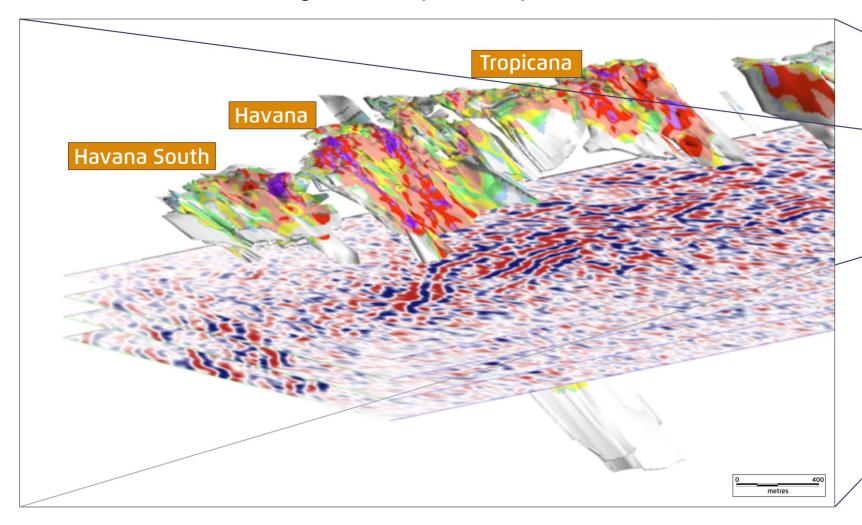
Tropicana regional exploration

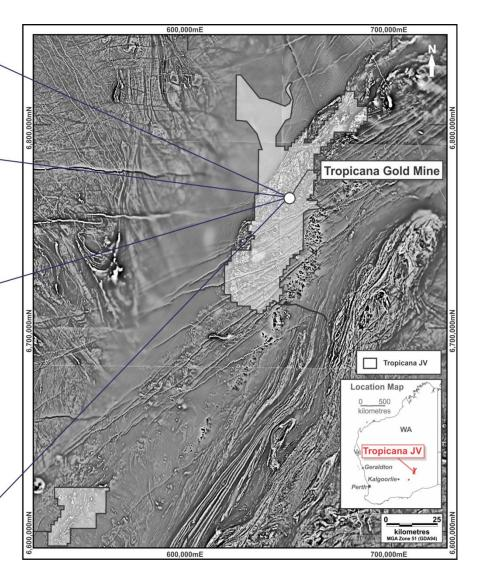
ANGLOGOLD ASHANTI

igo

Leveraging knowledge from operations

- Tropicana hosts a unique style of mineralisation
- Using innovative exploration and knowledge transfer from mine geology
- Improved understanding on the mineralisation controls
- JV committed to realising the full exploration potential





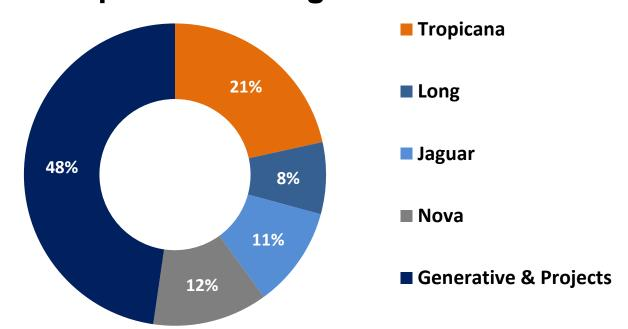
Exploration

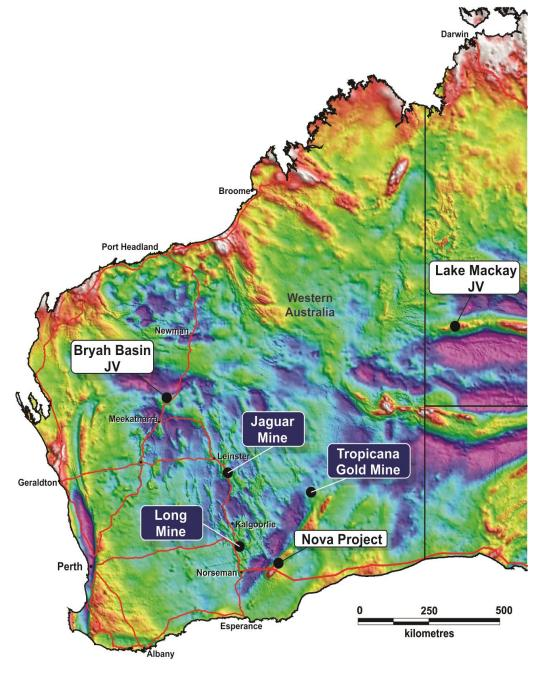


A\$33M exploration budgeted across portfolio

- Targeting provinces that can deliver multiple gold and base metals projects
- Increasing focus on generative and greenfields projects

FY17 Exploration Budget

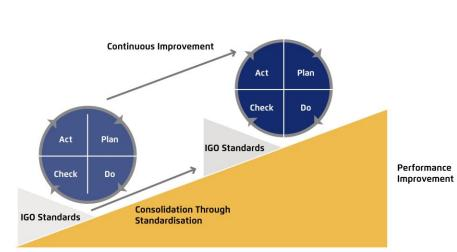




Sustainability

igo

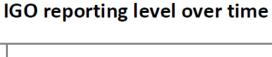
Continued strengthening and improvement across the business

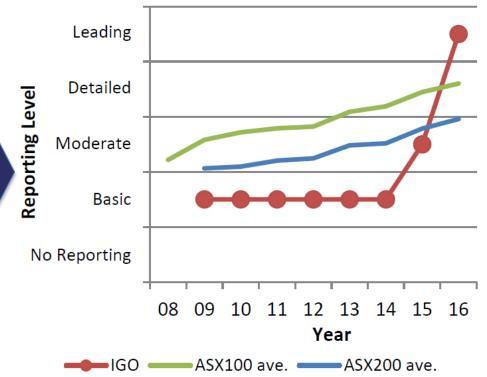






ACSI Assessment of IGO's Sustainability Reporting





IGO Summary

Diversified mining company delivering cash flow and growth



QUALITY DIVERSIFIED ASSETS

LEADING GROWTH PORTFOLIO

STRONG AND CONSISTENT OPERATIONAL PERFORMANCE

Outlook and catalysts for value recognition

- Tropicana processing capacity to reach 7.0 7.5Mtpa
- Long Island Study results throughout H1 FY17
- Nova ore commissioning and first concentrate production
- Access drilling positions to commence in mine exploration around the Nova orebody
- Commitment to explore a portfolio of brownfields and greenfields exploration projects