INDEPENDENCE GROUP NL RIU Explorers Conference 2018

Ian Sandl - General Manager, Exploration



21 February 2018

Unlocking the Potential

igo

Cautionary statements & disclaimer



- This presentation has been prepared by Independence Group NL ("IGO") (ABN 46 092 786 304). It should not be considered as an offer or invitation to subscribe for or purchase any securities in IGO or as an inducement to make an offer or invitation with respect to those securities in any jurisdiction.
- This presentation contains general summary information about IGO. The information, opinions or conclusions expressed in the course of this presentation should be read in conjunction with IGO's
 other periodic and continuous disclosure announcements lodged with the ASX, which are available on the IGO website. No representation or warranty, express or implied, is made in relation to the
 fairness, accuracy or completeness of the information, opinions and conclusions expressed in this presentation.
- This presentation includes forward looking information regarding future events, conditions, circumstances and the future financial performance of IGO. Often, but not always, forward looking statements can be identified by the use of forward looking words such as "may", "will", "expect", "intend", "plan", "estimate", "anticipate", "continue" and "guidance", or other similar words and may include statements regarding plans, strategies and objectives of management, anticipated production or construction commencement dates and expected costs or production outputs. Such forecasts, projections and information are not a guarantee of future performance and involve unknown risks and uncertainties, many of which are beyond IGO's control, which may cause actual results and developments to differ materially from those expressed or implied. Further details of these risks are set out below. All references to future production and production guidance made in relation to IGO are subject to the completion of all necessary feasibility studies, permit applications and approvals, construction, financing arrangements and access to the necessary infrastructure. Where such a reference is made, it should be read subject to this paragraph and in conjunction with further information about the Mineral Resources and Ore Reserves, as well as any Competent Persons' Statements included in periodic and continuous disclosure announcements lodged with the ASX. Forward looking statements in this presentation only apply at the date of issue. Subject to any continuing obligations under applicable law or any relevant stock exchange listing rules, in providing this information IGO does not undertake any obligation to publicly update or revise any of the forward looking statements or to advise of any change in events, conditions or circumstances on which any such statement is based.
- There are a number of risks specific to IGO and of a general nature which may affect the future operating and financial performance of IGO and the value of an investment in IGO including and not
 limited to economic conditions, stock market fluctuations, commodity demand and price movements, access to infrastructure, timing of environmental approvals, regulatory risks, operational risks,
 reliance on key personnel, reserve and resource estimations, native title and title risks, foreign currency fluctuations and mining development, construction and commissioning risk. The production
 guidance in this presentation is subject to risks specific to IGO and of a general nature which may affect the future operating and financial performance of IGO.
- Any references to IGO Mineral Resource and Ore Reserve estimates, except the Tropicana Mineral Resource and Ore Reserve, should be read in conjunction with IGO's 2017 Mineral Resource and Ore Reserve announcement dated 23 October 2017 and lodged with the ASX, which is available on the IGO website.
- References to Mineral Resource and Ore Reserves at Tropicana should be read in conjunction with IGO's Tropicana JV Commits to Long Island and Increased Mill Rate update, dated 7 December 2017 and lodged with the ASX, and is available on the IGO website.
- All currency amounts in Australian Dollars unless otherwise noted.
- · Cash Costs are reported inclusive of Royalties and after by-product credits on per unit of payable metal basis, unless otherwise stated.
- IGO reports All-in Sustaining Costs (AISC) per ounce of gold for its 30% interest in the Tropicana Gold Mine using the World Gold Council guidelines for AISC. The World Gold Council guidelines publication was released via press release on 27 June 2013 and is available from the World Gold Council's website.
- Underlying EBITDA is a non-IFRS measure and comprises net profit or loss after tax, adjusted to exclude tax expense, finance costs, interest income, asset impairments, redundancy and restructuring costs, depreciation and amortisation, and once-off transaction costs.
- Underlying NPAT comprises net profit (loss) after tax adjusted for; post tax effect of acquisition and integration costs, and impairments.
- Free Cash Flow (FCF) comprises Net Cash Flow from Operating Activities and Net Cash Flow from Investing Activities. Underlying adjustments exclude acquisition costs, proceeds from investment sales and payments for investments.

IGO – A Company With Purpose

To create long-term shareholder value



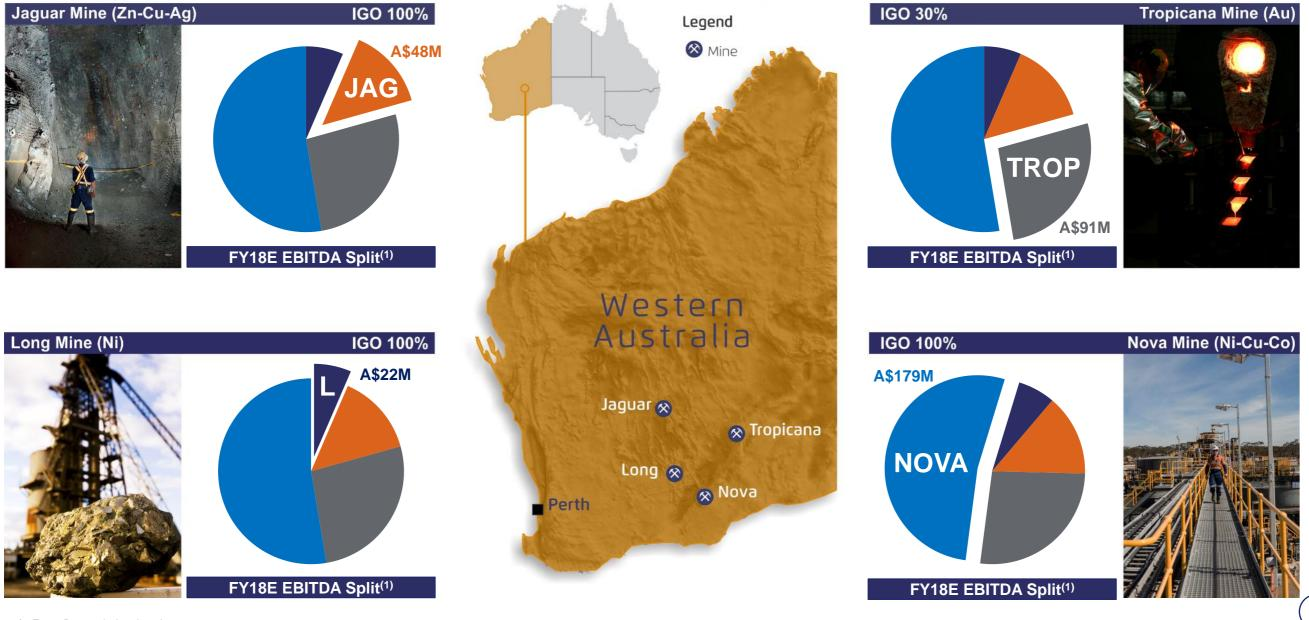


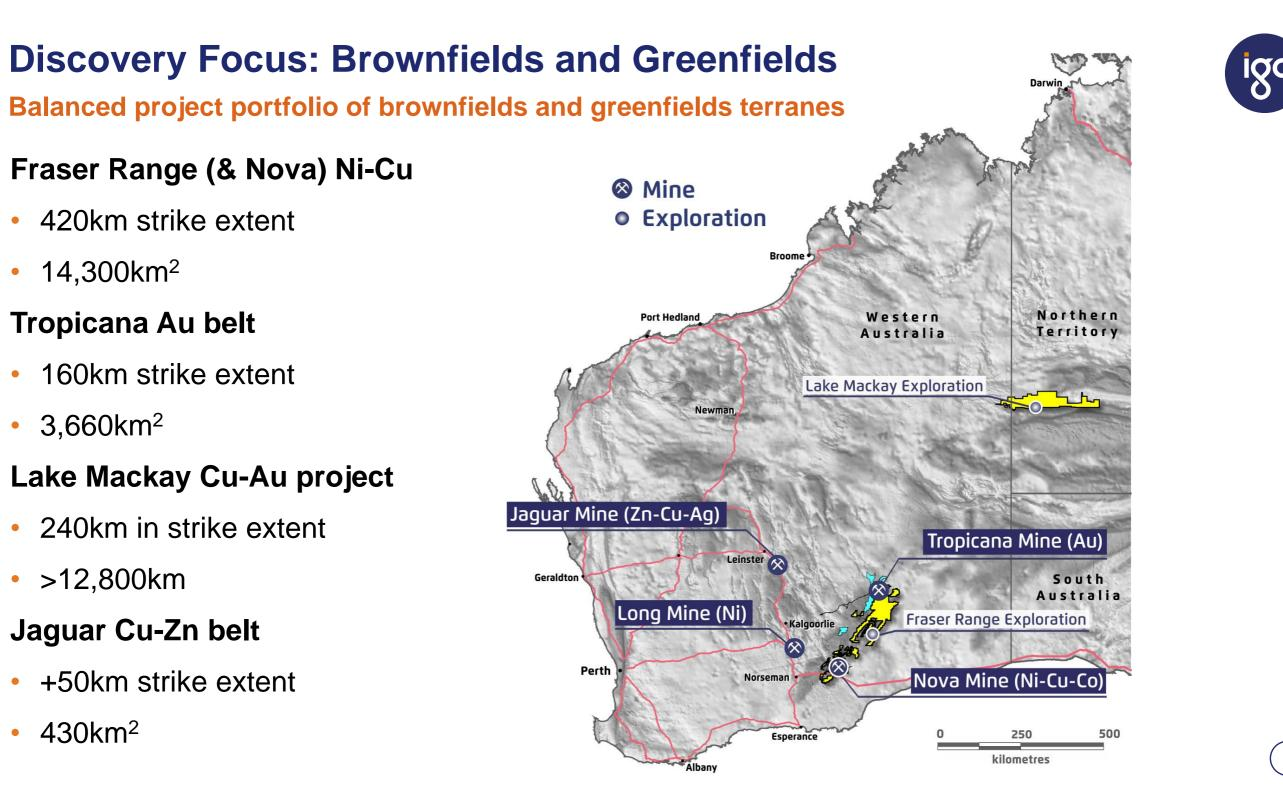
Our purpose is to create long-term shareholder value through discovery, acquisition, development and operation of high-margin, long-life mining projects diversified by commodity

Discovery through exploration is core to IGO

IGO Mining Operations Overview

Diversified portfolio of nickel, copper, cobalt, zinc, silver and gold production





Committed to Exploration Delivery

A\$50M exploration budget in FY18

Our People & Culture

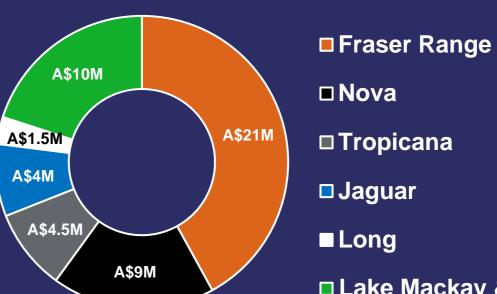
- It is the team that makes discoveries
- Expertise balanced with execution capacity
- Value focused culture
- Right people in the right place at the right time

Our Ground

- Increasing our probability of discovery success
- Science driving our area selection
- Belt scale positions on emerging belts

Our Application

- Leading application of technology
- Schematic and data driven
- Staged and success driven





IQC

FY18 Exploration Budget

■ Nova □ Tropicana **Jaguar** ■Long □ Lake Mackay & Other

Our People - Exploration

Assembling a high-powered team ...and investing in youth





igc



lan Sandl GM Exploration

IGO - 6 months

Past 13 years with Teck Resources in Exploration Management positions, managing extensive portfolios in Asia, Africa and Australia



Steve Beresford (PhD) Chief Geoscientist

IGO - 14 months

Recognised specialist in nickel sulphide mineralisation. Steve has held Chief Geologist positions with MMG and First Quantum



Paul Polito (PhD) Manager – Albany Fraser

IGO - 13 months

Over 11 years with Anglo American in technical and leadership roles including Exploration Manager Australia



Andrew Fitzpatrick (PhD) Chief Geophysicist

IGO - 2 months

6 years with Cameco in technical leadership roles incl. Chief Geophysicist. Previously with CSIRO and Geoscience Australia

Technology, Innovation and R&D

A core enabler for discovery



IGO is focused on technology, innovation and R&D as a core enabler for discovery

- Integrating technologies, innovation and R&D into our work streams
- Across all scales from microscopic to continental scale
- Embedded into our business

Spectrem Airborne EM

- Engaged to directly detect massive sulphides and aid geological mapping
- Better signal to noise ratio for deeper detection
- Slingram configuration insensitive to IP effects (unlike helicopter AEM)

Embedded Research

- Embedded Postdoctoral Fellowship in partnership with CSIRO/UWA
- Focused on understanding the Nova deposit and applying the knowledge
- Enhanced target generation, both near mine and regionally

3D Seismic Geophysics

- First mover for 3D seismic survey at Long Operation in 2008
- Tropicana 2D data collected in 2012, 3D survey completed in 2014
- Completed 2D survey at Nova, now completing large, detailed 3D survey





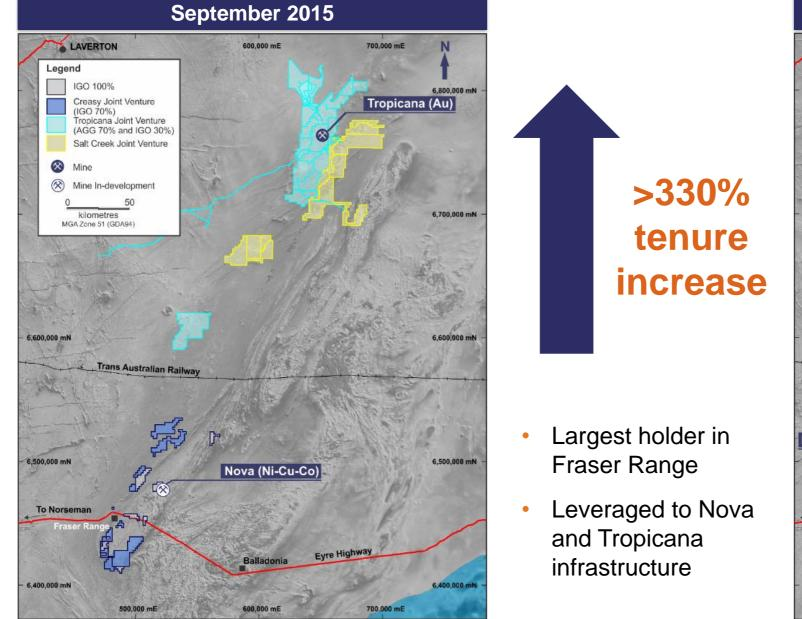


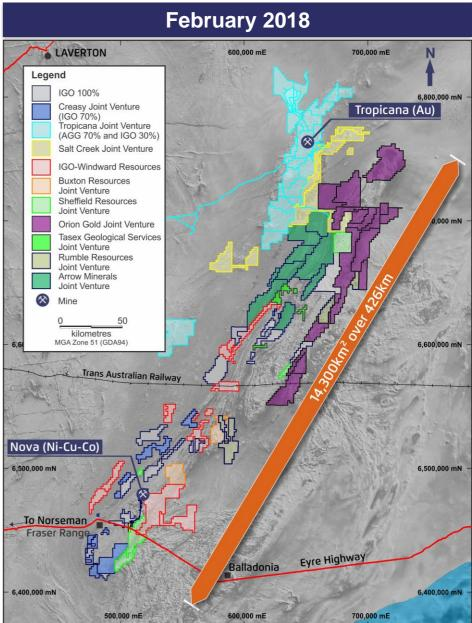


Fraser Range, Albany-Fraser Belt

Creation of belt scale opportunity by consolidation of 14,300km²



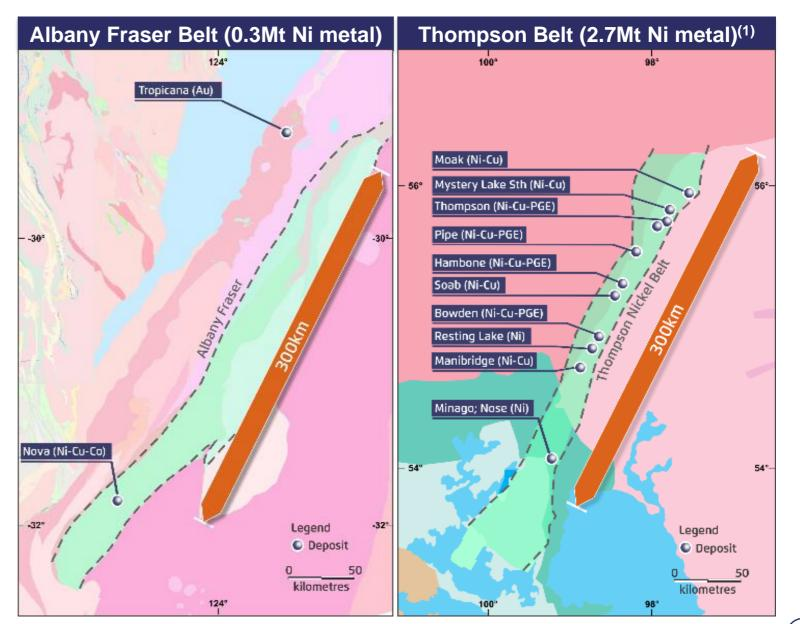




Why Explore in the Albany Fraser Belt?

There are few belts with as much upside

- Magmatic Ni-Cu deposits often cluster along entire belts
- Newmont, INCO and Sirius were all drawn to the Fraser Range as a Thompson Belt analogue
- The Thompson Belt has multiple deposits along it's length; others include Pechenga, Raglan and the Sveccofenian belts
- The Albany Fraser is longer than all of these belts and has Ni-Cu sulphide showings along its entire length





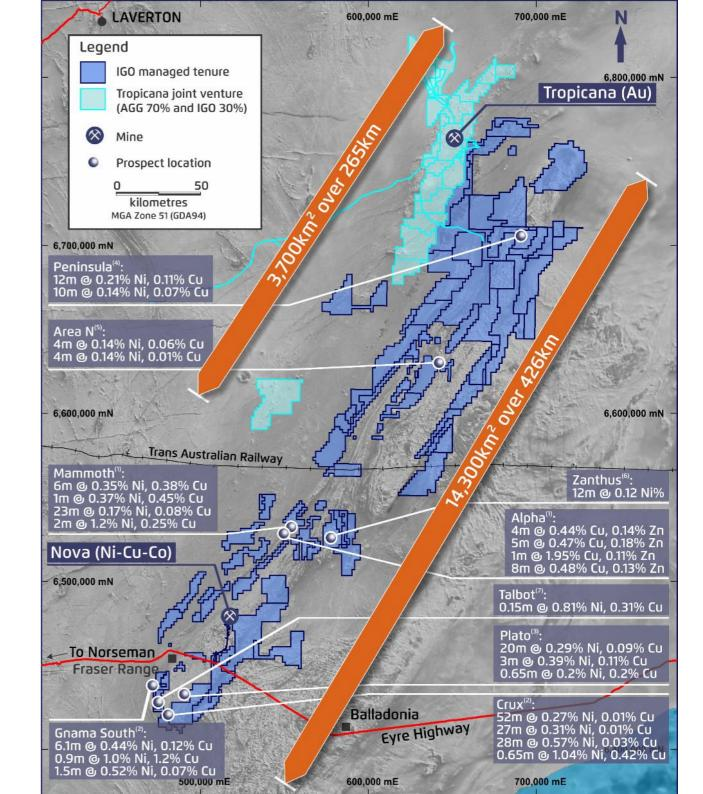
Why Explore the Albany Fraser?

"Where there's smoke there's fire"

- The presence of Ni-Cu sulphides in mafic-ultramafic rocks is the best indicator that massive Ni-Cu sulphide ore deposits likely occur within the belt
- Magmatic Ni-Cu sulphides in numerous mafic & ultramafic intrusions have been reported along the entire Fraser belt
- Sulphide occurrences range from disseminated to massive
- Many of these occur within IGO tenure and require follow-up exploration

1) Classic Minerals ASX Releases: 29 Aug & 12 Dec '13, 17 Dec '16

- 2) Sirius Resources ASX Release: June 2015 Quarterly
- 3) Enterprise Metals EIS Final Drilling Report to DMP: 25 Jul 2014
- 4) Orion Gold ASX Release 17 Mar 2014
- 5) Legend Mining ASX Release 6 Jun 2017
- 6) Buxton Resources ASX Release: 15 Dec 2014
- 7) Newmont report to DMP, 1968
- 8) Arrow Minerals ASX Release: 5 Feb 2018



Fraser Range Regional Exploration

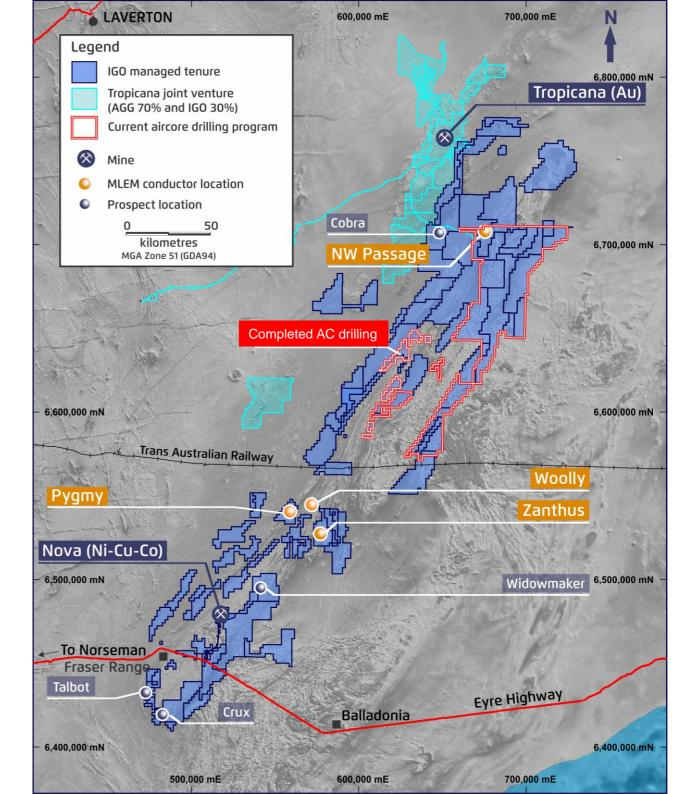
Integrated geoscience and applying Nova learnings

Multi-disciplinary integrated exploration methodology

- Bedrock geochemistry & geology: >88,000m of aircore drilling completed to-date
- Spectrem airborne EM surveys: >20,000 line-km to-date
- Multiple MLEM crews continually defining drill targets
- Gravity surveys for mapping intrusions: >40,000 stations collected to-date
- RC/DDH drilling to test high priority targets

Technologies

 Nova as a natural 'laboratory' e.g. Seismic, AMT (Audio Magnetotellurics), Spectrem, SQUID ground EM, Minalyzer



Nova Mining Lease Exploration

Near mine exploration space is wide open

Strategies for brownfields success

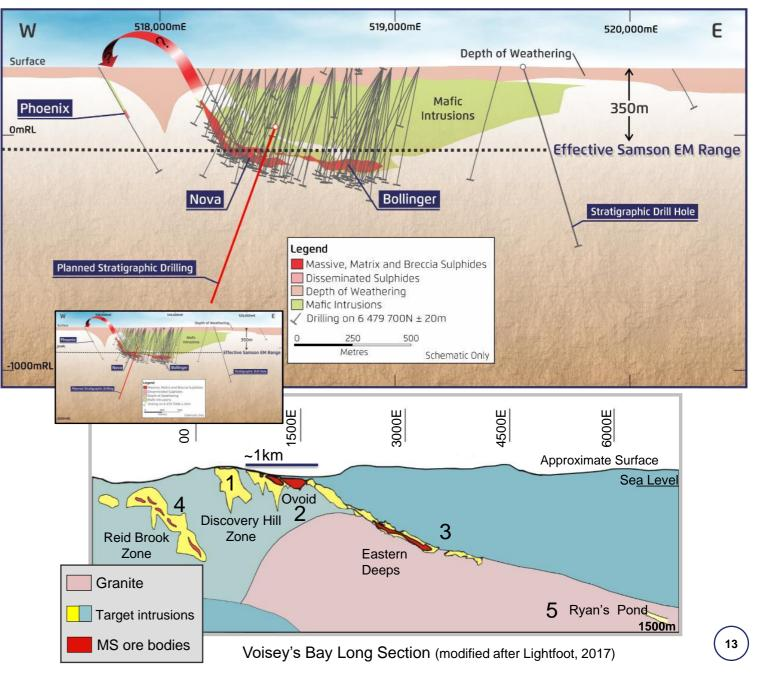
- Multi-year commitment
- Strong, consistent budget
- High-quality technical team
- Apply best technologies/methods
 - 3D seismic (now underway)
 - AMT (Audio Magnetotellurics)
 - Deep core drilling, including DHEM

Early results

 Disseminated/blebby sulphides intersected at Phoenix prospect (400m west of Nova)

Analogue of near-mine potential – Voisey's Bay

- Mineralisation usually occurs over >6km zone
- There are usually multiple lenses, often >5
- Nova-Bollinger is currently a <1km zone and 2 lenses

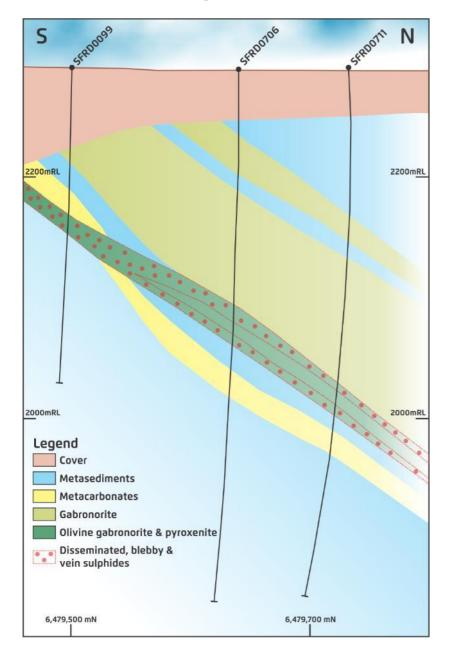




Nova Mine Lease Exploration



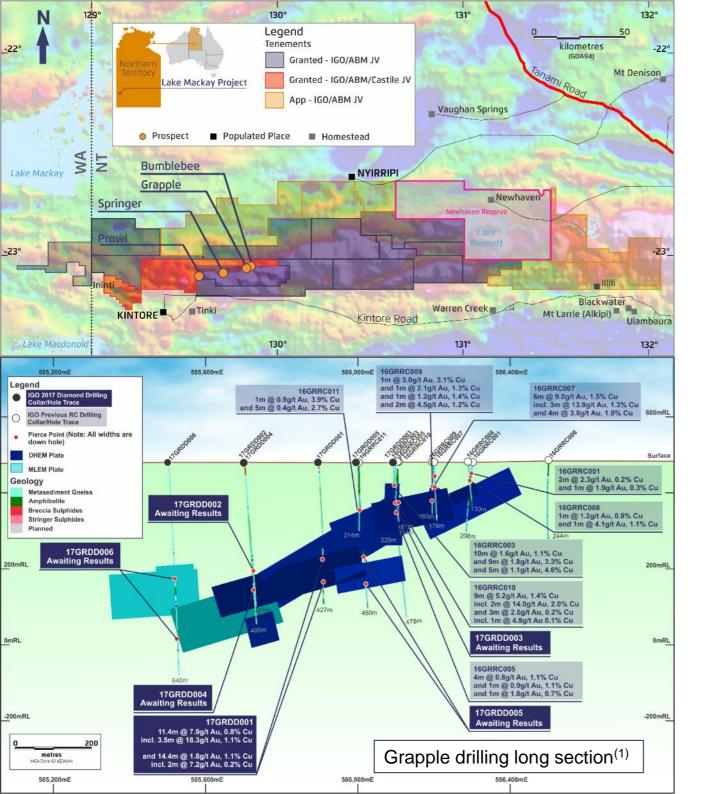
Phoenix Prospect



Phoenix

- Pipe-like mafic Intrusion with disseminated and blebby 3-phase sulphides
 - Textural and geochemical affinity to Nova lithologies
 - 400m west of Nova, plunging north, open down plunge
- Testing deeper northern extensions from underground in 1H18

SFRD0711 @ 312m. Sulphides in Gabbronorite, NQ2 Core



Lake Mackay Exploration



15

Belt scale greenfields project

Unexplored outcropping prospective Proterozoic belt Unlocked via Central Land Council access agreement

• 12 additional exploration licences granted for 8,058km²

6 new EL applications also added, bringing total area under granted licences and applications to >12,800km²

First diamond drilling at Grapple^(1,2)

- Six holes completed for 2,917m
- Multiple narrow sulphide intervals in all holes
- Hole 1 returned two mineralised intersections:
 - 11.4m @ 7.9g/t Au, 20.7g/t Ag, 0.8% Cu, 1.1% Zn, 0.5% Pb and 0.1% Co from 285m
 - 14.4m @ 1.8g/t Au, 6.0g/t Ag, 1.1% Cu from 348m

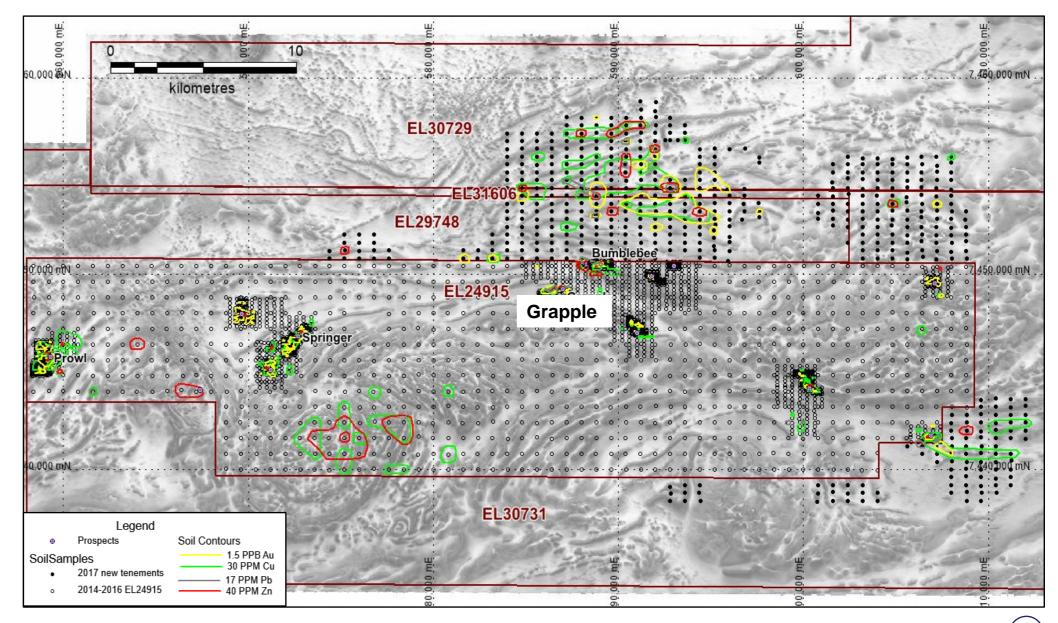
Refer to IGO/ABM ASX release dated 18 Sep 2017: Lake Mackay JV – Grapple Prospect Drilling Update
 Refer to ABM ASX release dated 15 Nov 2017: Lack Mackay JV – Final Grapple Diamond Drilling Results

Lake Mackay Exploration



Regional soil program

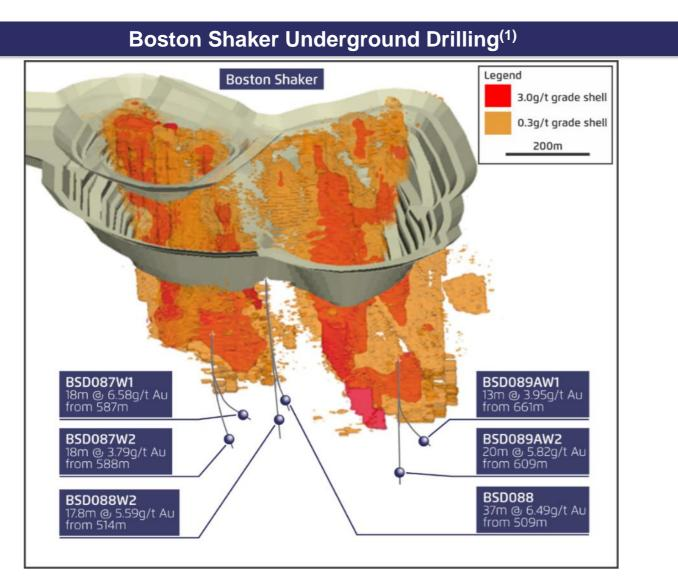
- Large gold & base metal anomalies detected north of Grapple
- Another >1000km² of Proterozoic geology to be soil sampled for the first time this year
- Trial airborne EM lines over known mineralization just completed
- Extensive airborne EM survey planned



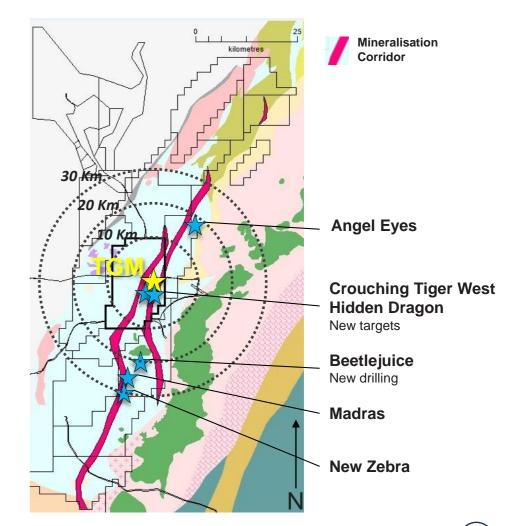
Tropicana Upside

Evaluating underground and regional opportunities





Regional Exploration⁽²⁾



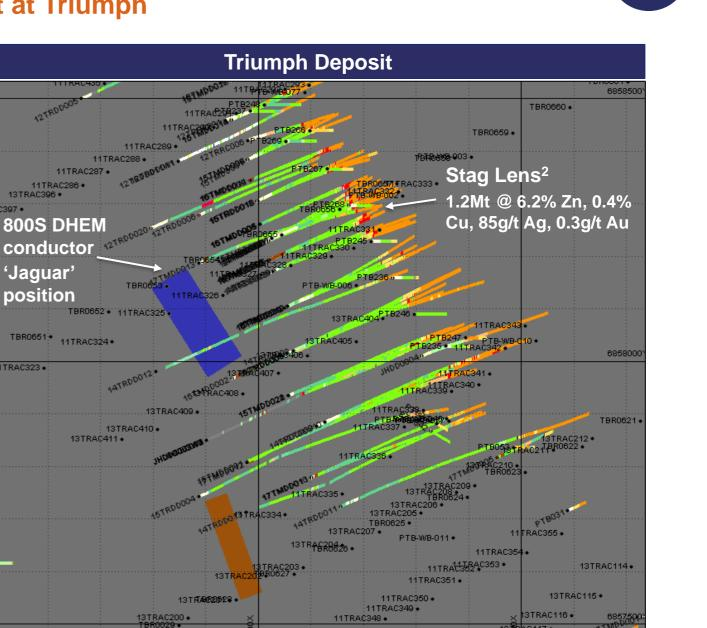
1) Refer to ASX release dated 7 Dec 2017: Tropicana JV Commits to Long Island and Increased Milling Capacity

2) Refer to ASX release dated 4 Aug 2017: Tropicana Gold Mine Investor/Analyst Visit presentation

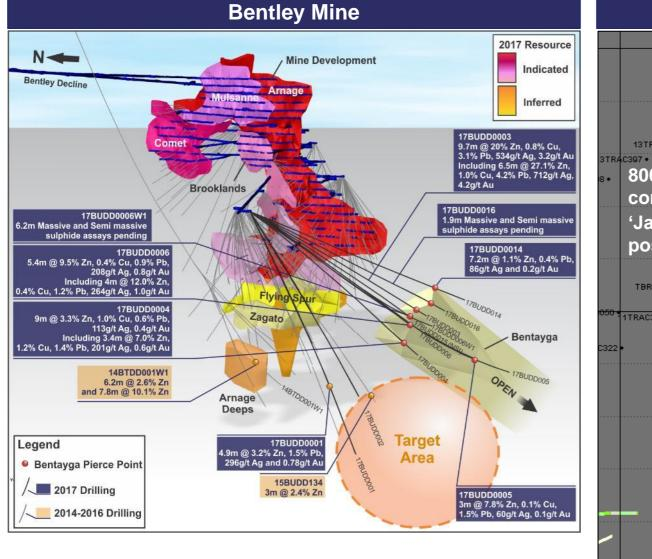
Jaguar Upside⁽¹⁾

Ore extensions at Bentley and emerging deposit at Triumph

TRAC323 •



11TRAC347 +



1) For further information see ASX release 26 Jul 2017 - Jaguar Value Enhancement Programs

2) Total Ore Reserve 30 June 2017

17 That

13 RAC117 +

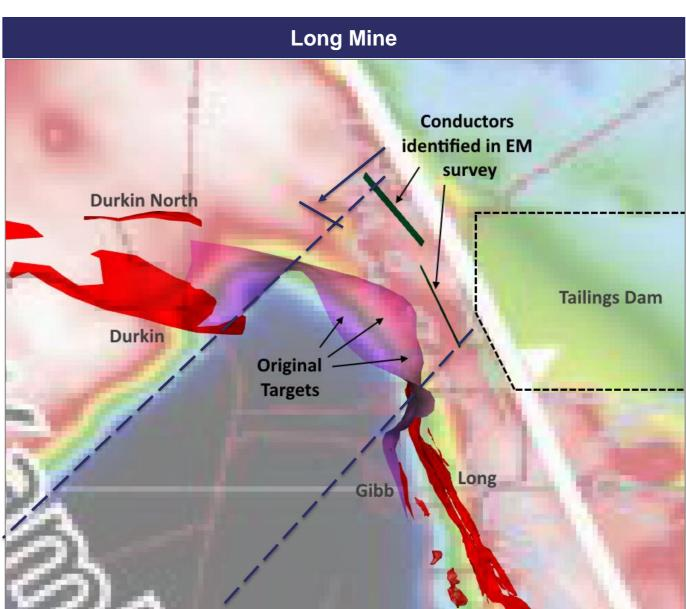
:13TRAC14



Long Upside

New conductors identified north of Long mine


- Gravity image shows conductors lie within the greenstone AOI defined by gravity high
- Conductors occur close to the interpreted position of Boulder Lefroy Fault zone
- Northeast-trending cross faults appear to offset the Long & Gibb ore positions





Concluding Comments

- Commitment to creation of value transformation through discovery
- Delivered through excellence, with a focus on people, strategic land positions and routinely generating & testing quality targets
- Innovation, technology and R&D are core enablers of discovery
- Developed an exciting portfolio of belt-scale opportunities in the Albany-Fraser belt, leveraged to our operating infrastructures
- Looking to unlock the next metallogenic province through early stage exploration



FOLLOW US AS WE GO FROM STRENGTH TO STRENGTH IGO.COM.aU

