

Cautionary note and disclaimer



This presentation has been prepared by Independence Group NL (ABN 46 092 786 304) (IGO). The information in this presentation is of a general nature and does not purport to be complete. The information, opinions and conclusions expressed in this presentation should be read in conjunction with IGO's and Panoramic Resources Limited's (ABN 47 095 792 288) (Panoramic) other periodic and continuous disclosure announcements lodged with the Australian Securities Exchange (ASX), which are available on IGO's and Panoramic's websites.

This presentation is not, and does not constitute, an offer or invitation to subscribe for or purchase any securities, or as an inducement to make an offer or invitation with respect to any securities in any jurisdiction.

No representation or warranty, express or implied, is made as to the fairness, accuracy, or completeness of the information, opinions and conclusions contained in this presentation. This presentation does not purport to summarise all information that a recipient should consider when making an investment decision, and should not form the basis of any decision by a recipient. Recipients should carry out their own investigations and analysis, and verify the accuracy, reliability and completeness of the information contained in this presentation.

No liability

To the maximum extent permitted by law, IGO and its related bodies corporate and affiliates, and its respective directors, officers, employees, agents and advisers, nor any other person, accepts any responsibility or liability for, and makes no recommendation, representation or warranty concerning, the content of this presentation, including, without limitation, any liability arising from fault or negligence, for any loss arising from the use of, or reliance on, any of the information contained in this presentation or otherwise arising in connection with it (including any error or omission therefrom).

Not financial product advice

Reliance should not be placed on the information or opinions contained in this presentation. This presentation is for informational purposes only and is not a financial product or investment advice, or a recommendation to acquire any securities, and does not take into consideration the investment objectives, financial situation or particular needs of any particular recipient. Recipients should seek legal, financial, tax and other advice appropriate to their jurisdiction.

Past and future performance

Past performance information given in this presentation is given for illustrative purposes only and should not be relied upon as (and is not) an indication of future performance.

This presentation includes forward looking information regarding future events, conditions, circumstances and the future financial performance of IGO or Panoramic. Often, but not always, forward looking statements can be identified by the use of forward looking words such as "believes", "estimates", "expects, "predicts", "intends", "plans", "targets", "aims", "outlook", "guidance", "forecasts", "may", "will", "would", "could" or "should" or, in each case, their negative or other variations or comparable terminology, or other similar words, and may include statements regarding plans, strategies and objectives of management, anticipated production or construction commencement dates and expected costs or production outputs.

Such forecasts, projections and information are not a guarantee of future performance, are based on numerous assumptions, and involve unknown risks and uncertainties, many of which are beyond IGO's and Panoramic's control, which may cause actual results and developments to differ materially from those expressed or implied. Further details of these risks are set out below.

All references to future production and production guidance made in relation to IGO and Panoramic are subject to the completion of all necessary feasibility studies, permit applications and approvals, construction, financing arrangements and access to the necessary infrastructure. Where such a reference is made, it should be read subject to this disclaimer and in conjunction with further information about the Mineral Resources and Ore Reserves, as well as any competent persons' statements included in periodic and continuous disclosure announcements lodged with the ASX.

There are a number of risks specific to IGO and Panoramic, and of a general nature, which may affect the future operating and financial performance of IGO and Panoramic and the value of an investment in IGO or Panoramic, including and not limited to economic conditions, stock market fluctuations, commodity demand and price movements, access to infrastructure, timing of environmental approvals, regulatory risks, operational risks, reliance on key personnel, reserve and resource estimations, native title and title risks, foreign currency fluctuations and mining development, construction and commissioning risk. The production guidance in this presentation is subject to risks specific to IGO and Panoramic and of a general nature which may affect the future operating and financial performance of IGO or Panoramic.

Given these risks and uncertainties, undue reliance should not be placed on forward-looking statements which speak only as at the date of the presentation. Subject to any continuing obligations under applicable law or any relevant stock exchange listing rules, in providing this information, IGO does not undertake any obligation to publicly update or revise any of the forward looking statements or to advise of any change in events, conditions or circumstances on which any such statement is based.

Cautionary note and disclaimer (cont.)



Mineral Resources and Ore Reserves

The information in this presentation relating to IGO's Ore Reserves and Mineral Resources is extracted from the report titled "CY18 Mineral Resource and Ore Reserve Statement" released on ASX on 20 February 2019, for which competent person's consents were obtained. These Mineral Resource and Ore Reserve statements and their accompanying assumptions, technical parameters and explanatory notes are available to be viewed at igo.com.au/site/operations/resources-and-reserves.

IGO is not aware of any new information or data that materially affects the information included in the original market announcement and, in the case of estimates of Mineral Resources or Ore Reserves, considers that all material assumptions and technical parameters underpinning the estimates in the relevant market announcement continue to apply and have not materially changed. The form and context in which the competent person's findings are presented have not been materially modified from the original market announcement. The competent person's consents remain in place for subsequent releases by IGO of the same information in the same form and context, until the consent is withdrawn or replaced by a subsequent report and accompanying consent.

The information in this presentation relating to Panoramic's Ore Reserves and Mineral Resources is extracted from the ASX announcement titled "2019 Annual Report" released on 18 October 2019 and available to view at https://www.asx.com.au/asxpdf/20191018/pdf/449mpmb6kt5ztb.pdf. IGO has not independently verified this information.

Financial information

All currency amounts in Australian Dollars (AUD) unless otherwise noted.

The pro forma and forecast financial information provided in this presentation is for illustrative purposes only and do not represent a forecast or expectation as to IGO's or Panoramic's future financial condition and/or performance. This presentation has been prepared at a time where the review of financial information contained in this presentation has not been completed and accordingly, each recipient should only rely on any forecast or expectation as to IGO's or Panoramic's future financial condition and/or performance that is contained in a prospectus or other offer document lodged with an applicable regulator.

All cash costs quoted include royalties and net of by-product credits unless otherwise stated.

IGO reports All-in Sustaining Costs (AISC) per ounce of gold sold in AUD for its 30% interest in the Tropicana Gold Mine using the World Gold Council guidelines for AISC. The World Gold Council guidelines publication was released via press release on 27th June 2013 and is available from the World Gold Council's website.



Why is IGO offering to acquire Panoramic?

Aligned with strategy, enables IGO to leverage its expertise into an expanded nickel portfolio

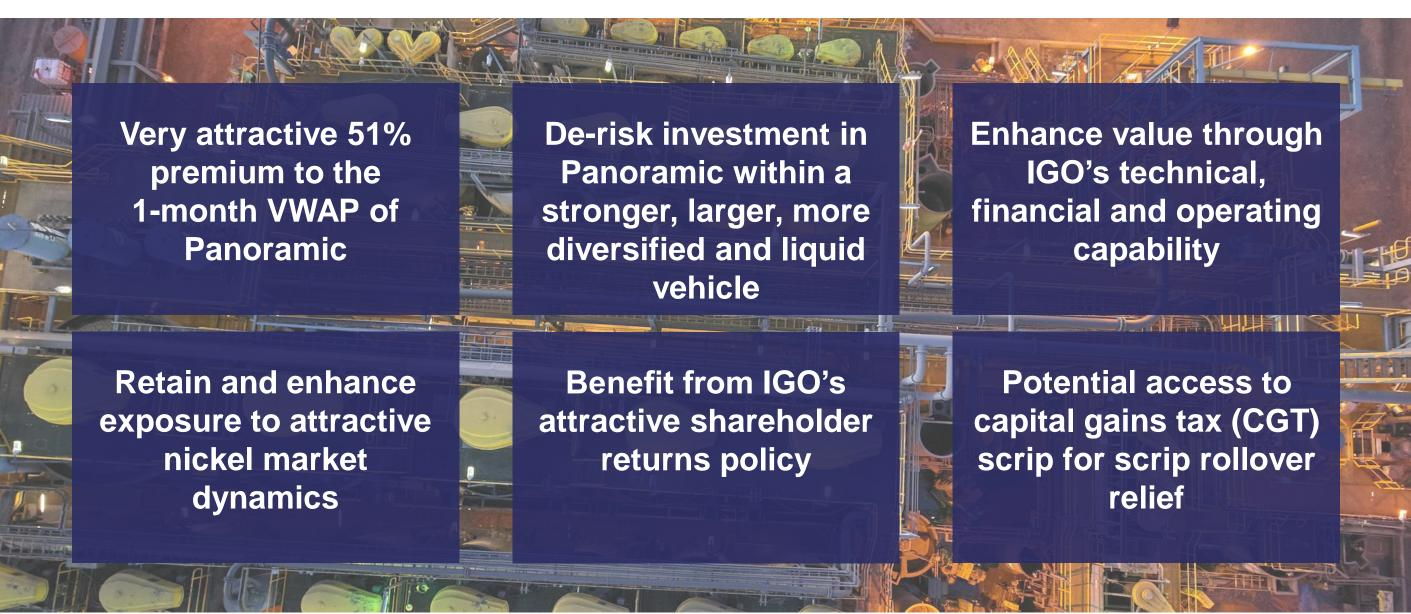




Compelling value for Panoramic shareholders

Up-front, de-risked value and enhanced ongoing exposure to nickel through a stronger vehicle





Details of IGO's Offer¹

All scrip, off-market take over offer for Panoramic – owner of the Savannah Project (WA)





- 1) Refer to the IGO Bidder's Statement dated 4 November 2019 for full details of the Offer
- 2) Based on the 1 month VWAP of IGO Shares up to and including 1 November 2019, being the last trading day before the Announcement Date.
- 3) Based on 654,235,709 Panoramic shares outstanding as per the latest Panoramic Appendix 3B (ASX Announcement 30 September 2019).
- Based on the Volume weighted average price (VWAP) for the 1 month up to and including 1 November 2019.
- 5) Based on the Volume weighted average price (VWAP) for the 2 months up to and including 1 November 2019.



Panoramic's Savannah Operation

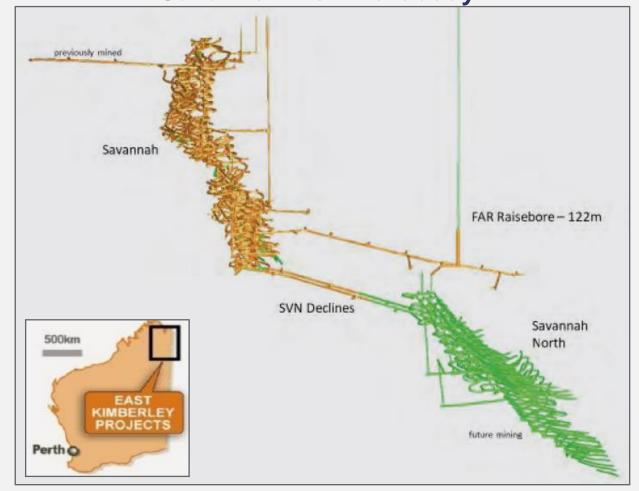
Potential to produce ~11ktpa of nickel sulphide at an operating cash cost of ~A\$3.10/lb



Savannah

Mineral Resources and Ore Reserves ¹	~217kt Ni Resource ~110kt Ni Reserve
Average annual metal in concentrate production ²	10.8ktpa Ni, 6.1ktpa Cu and 0.8ktpa Co
Life-of-mine cash costs ³	Operating: A\$3.10/lb Sustaining: A\$4.50/lb
Long Mine Life ⁴	8+ years
Infrastructure in Place ⁵	~1.0 Mtpa plant 200 person village
Attractive Jurisdiction	Kimberley Region (Western Australia)

Schematic of the Savannah mine and the Savannah North orebody⁶



- 1) As at 30 June 2019 per the Panoramic 2019 Annual Report, Page 128-129 (Panoramic ASX Announcement 18 October 2019).
- 2) Life of mine average annual production per the Updated Savannah Feasibility Study (Panoramic ASX Announcement 27 October 2017).
- 3) Operating cash cost and sustaining cash cost per pound of payable nickel per the Updated Savannah Feasibility Study (Panoramic ASX Announcement 27 October 2017). Operating cash cost defined as mining, processing, geology, OHS&E, general and administrative, and concentrate transport costs, plus royalties, less by-product credits, divided by payable nickel produced. Sustaining cash cost defined as operating cash cost plus stay-in-business capital expenditure.
- 4) Updated Savannah Feasibility Study (Panoramic ASX Announcement 27 October 2017).
- 5) Panoramic Investor Presentation, Page 21 (Panoramic ASX Announcement 5 September 2019).
- 6) This figure shows the completed status of the twin declines into Savannah North and the Savannah North FAR Raisebore as of 30 June 2019 per the Panoramic 2019 Annual Report, Page 21 (Panoramic ASX Announcement 18 October 2019).

Acquisition is aligned with IGO's strategy

Expands IGO's exposure to key clean energy metals



IGO has a strategic focus on metals critical to clean energy – particularly nickel, copper and cobalt

Accelerating demand for clean energy (including electric vehicles) driven by climate concerns, falling costs, improving performance and supportive regulation¹

Acquisition of Panoramic increases IGO's exposure to metals critical to clean energy

Leverages IGO's capabilities to maximise value from Savannah

Strong technical, financial and operating ability to enhance operational and exploration value

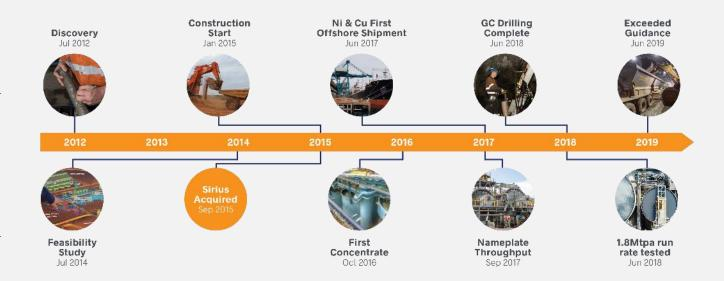


IGO's Capabilities

- ✓ Nickel Sulphide Experts
- International nickel sulphide experts ready to deploy
- **✓** Balance Sheet
- Access to capital to unlock Savannah and regional exploration constraints
- Consistent deployment of capital into exploration and growth
- Australian Exploration
- IGO has an enduring commitment to exploration (A\$66M FY20 exploration budget)
- ~90 technical staff dedicated to exploration
- ✓ Underground Expertise
- Underground nickel pedigree with proven operational experience at Long and Nova
- ✓ ProjectDevelopment
- Proven developer of world class projects on time and on budget

Nova Case Study

Successful transition from ramp up to steady state operation¹

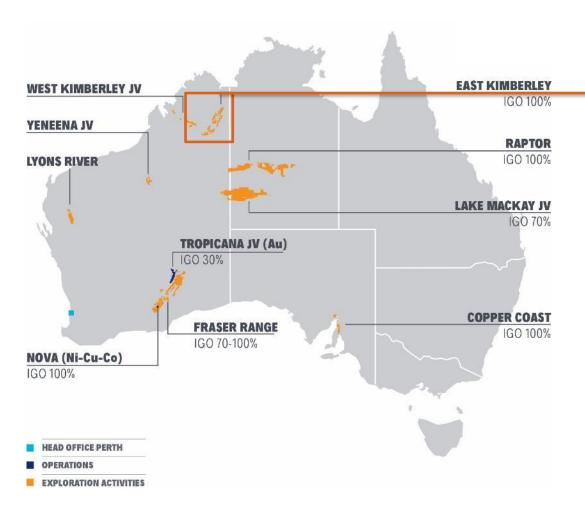


Adds a second Australian exploration and production camp

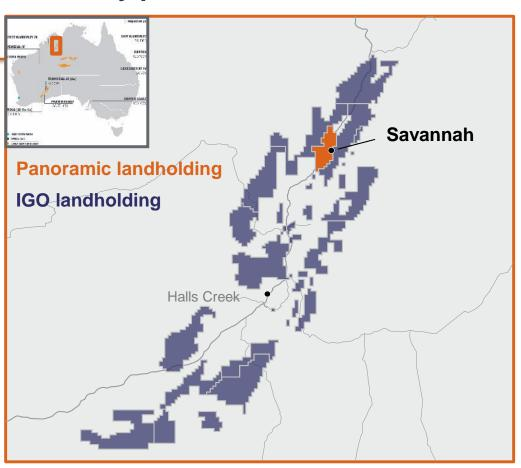
Diversifies IGO's portfolio, adding infrastructure and production capacity in the East Kimberley



Combined Portfolio



Consolidated and expanded East Kimberley position¹



1) Source: Department of Mines information.

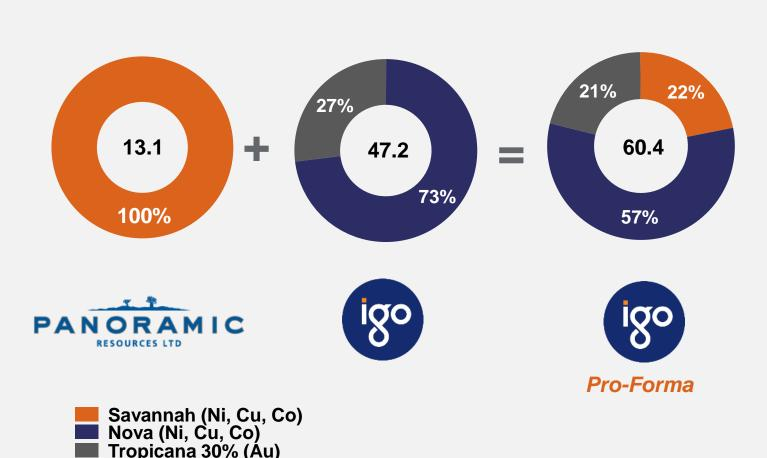
Enhances production and earnings potential

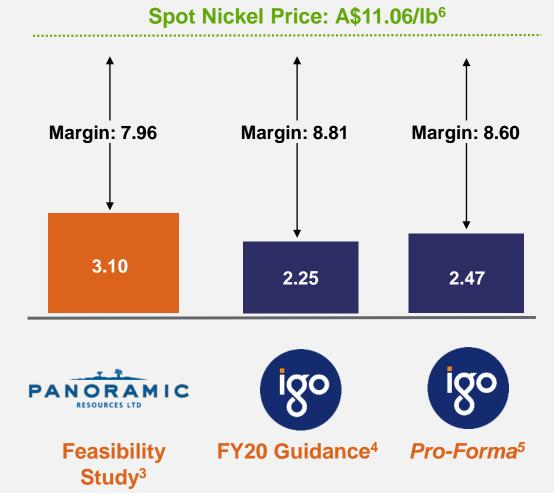
Adds meaningful nickel production and preserves an attractive group cash cost margin¹



FY20 Nickel Equivalent Production Guidance (kt)²

Cash Cost and Cash Margin to Nickel Price (A\$/lb)





- 1) Based on the Savannah Updated Feasibility Study
- 2) Mid-point of FY20 Production Guidance per Savannah Operations Update & Further Amendments to Project Loan Facility (Panoramic ASX Announcement 3 September 2019) and IGO 2019 Annual Report converted to nickel equivalent tonnes (NiEq) using the following spot prices as at 1 November 2019: US\$16.835/t Ni (IRESS). US\$5.825/t Cu (IRESS). US\$35.500/t Co (FactSet) and US\$1.510/oz Au (IRESS)
- Operating cash cost per Updated Savannah Feasibility Study (Panoramic ASX Announcement 27 October 2017). Defined as mining, processing, geology, OHS&E, general and administrative, and concentrate transport costs, plus royalties, less by-product credits, divided by payable nickel produced.
- 4) Mid point of FY20 Guidance for Nova cash costs per June 2019 Quarterly Activities Report, Page 14 (IGO ASX Announcement 31 July 2019).
- 5) Pro-forma cash cost is calculated as a weighted average of nickel production (as per FY20 nickel production guidance) and the respective cash costs as shown on this page.
- 6) Spot LME nickel price as at 1 November 2019 from IRESS. Converted from US\$/t to US\$/t busing a conversion factor of 2204.62 and converted to A\$/lb using the spot AUD/USD foreign exchange rate from IRESS of 0.69 at 1 November 2019.



Key Conditions

IGO's offer is subject to a number of conditions including due diligence



Minimum acceptance	IGO obtaining a relevant interest in at least of 50.1% of Panoramic shares (on a fully diluted basis);	
Production guidance	FY20 forecast production guidance for Savannah not being revised downwards;	
Savannah Financing Agreement	No breach, prepayment event or similar event under the Savannah Financing Agreement occurring;	
Due diligence	Various due diligence conditions, including that:	
	 a Technical Expert be appointed to confirm various financial and operational thresholds in relation to the Savannah Project; and 	
	 Panoramic's Target's Statement confirm various statements in relation to the Savannah Project; 	
Capital expenditure	Panoramic not incurring, or committing to incur, significant capital expenditure (subject to certain exceptions); and	
Customary conditions	Including no distributions, no regulatory action, no litigation, no acquisitions or disposals, no prescribed occurrences, no material adverse change, no exercise of rights, equal access to information and the IGO share price when valued for the purposes of the minimum bid price rule not falling below a specified level.	

Indicative Timetable¹



Event	Indicative Date
Announcement of takeover bid	4 November
IGO lodges Bidder's Statement	4 November
Dispatch of Bidder's Statement to Panoramic Shareholders	Mid November
Offer Period Opens	Mid November

The offer will be open for at least one month (minimum statutory period)



Offer Summary

IGO's offer creates a win-win for both Panoramic and IGO shareholders







We believe in a world where people power makes amazing things happen. Where technology opens up new horizons and clean energy makes the planet a better place for every generation to come.

We are bold, passionate, fearless and fun – a smarter, kinder, more innovative company. Our work is making fundamental changes to the way communities all over the world grow, prosper and stay sustainable.

Our teams are finding and producing the specialist metals that will make energy storage mobile, efficient and effective enough to make long-term improvements to the lifestyle of hundreds of millions of people across the globe. How? New battery storage technology is finally unleashing the full potential of renewable energy by allowing power produced from sun, wind and other sources to be stored and used when and where it's needed.

This technology will impact future generations in ways we cannot yet imagine, improving people's quality of life and changing the way we live.

We believe in a green energy future and by delivering the metals needed for new age batteries, we are making it happen.

This is the IGO Difference.