

AngloGold Ashanti Ltd Disclaimer

Certain statements contained in this document, other than statements of historical fact, including, without limitation, those concerning the economic outlook for the gold mining industry, expectations regarding gold prices, production, cash costs, cost savings and other operating results, return on equity, productivity improvements, growth prospects and outlook of AngloGold Ashanti's operations, individually or in the aggregate, including the achievement of project milestones, commencement and completion of commercial operations of certain of AngloGold Ashanti's exploration and production projects and the completion of acquisitions and dispositions, AngloGold Ashanti's liquidity and capital resources and capital expenditures and the outcome and consequence of any potential or pending litigation or regulatory proceedings or environmental issues, are forward-looking statements regarding AngloGold Ashanti's operations, economic performance and financial condition. These forward-looking statements or forecasts involve known and unknown risks, uncertainties and other factors that may cause AngloGold Ashanti's actual results, performance or achievements to differ materially from the anticipated results, performance or achievements expressed or implied in these forward-looking statements. Although AngloGold Ashanti believes that the expectations reflected in such forward-looking statements and forecasts are reasonable, no assurance can be given that such expectations will prove to have been correct. Accordingly, results could differ materially from those set out in the forward-looking statements as a result of, among other factors, changes in economic, social and political and market conditions, the success of business and operating initiatives, changes in the regulatory environment and other government actions, including environmental approvals, fluctuations in gold prices and exchange rates, the outcome of pending or future litigation proceedings, and business and operational risk management. For a discussion of such risk factors, refer to the prospectus supplement to AngloGold Ashanti's prospectus dated 17 July 2012 that was filed with the United States Securities and Exchange Commission ("SEC") on 26 July 2013. These factors are not necessarily all of the important factors that could cause AngloGold Ashanti's actual results to differ materially from those expressed in any forward-looking statements. Other unknown or unpredictable factors could also have material adverse effects on future results. Consequently, readers are cautioned not to place undue reliance on forward-looking statements. AngloGold Ashanti undertakes no obligation to update publicly or release any revisions to these forwardlooking statements to reflect events or circumstances after the date hereof or to reflect the occurrence of unanticipated events, except to the extent required by applicable law. All subsequent written or oral forward-looking statements attributable to AngloGold Ashanti or any person acting on its behalf are qualified by the cautionary statements herein.

This communication may contain certain "Non-GAAP" financial measures. AngloGold Ashanti utilises certain Non-GAAP performance measures and ratios in managing its business. Non-GAAP financial measures should be viewed in addition to, and not as an alternative for, the reported operating results or cash flow from operations or any other measures of performance prepared in accordance with IFRS. In addition, the presentation of these measures may not be comparable to similarly titled measures other companies may use. AngloGold Ashanti posts information that is important to investors on the main page of its website at www.anglogoldashanti.com and under the "Investors" tab on the main page. This information is updated regularly. Investors should visit this website to obtain important information about AngloGold Ashanti.

Independence Group NL Disclaimer

This presentation has been prepared by Independence Group NL ("IGO"). It should not be considered as an offer or invitation to subscribe for or purchase any securities in IGO or as an inducement to make an offer or invitation with respect to those securities in any jurisdiction.

This presentation contains general summary information about IGO. The information, opinions or conclusions expressed in the course of this presentation should be read in conjunction with IGO's other periodic and continuous disclosure announcements lodged with the ASX, which are available on the IGO website. No representation or warranty, express or implied, is made in relation to the fairness, accuracy or completeness of the information, opinions and conclusions expressed in this presentation.

This presentation includes forward looking information regarding future events, conditions, circumstances and the future financial performance of IGO. Often, but not always, forward looking statements can be identified by the use of forward looking words such as "may", "will", "expect", "intend", "plan", "estimate", "anticipate", "continue" and "guidance", or other similar words and may include statements regarding plans, strategies and objectives of management, anticipated production or construction commencement dates and expected costs or production outputs. Such forecasts, projections and information are not a guarantee of future performance and involve unknown risks and uncertainties, many of which are beyond IGO's control, which may cause actual results and developments to differ materially from those expressed or implied. Further details of these risks are set out below. All references to future production and production guidance made in relation to IGO are subject to the completion of all necessary feasibility studies, permit applications and approvals, construction, financing arrangements and access to the necessary infrastructure. Where such a reference is made, it should be read subject to this paragraph and in conjunction with further information about the Mineral Resources and Ore Reserves, as well as any Competent Persons' Statements included in periodic and continuous disclosure announcements lodged with the ASX. Forward looking statements in this presentation only apply at the date of issue. Subject to any continuing obligations under applicable law or any relevant stock exchange listing rules, in providing this information IGO does not undertake any obligation to publically update or revise any of the forward looking statements or to advise of any change in events, conditions or circumstances on which any such statement is based.

There are a number of risks specific to IGO and of a general nature which may affect the future operating and financial performance of IGO and the value of an investment in IGO including and not limited to economic conditions, stock market fluctuations, commodity demand and price movements, access to infrastructure, timing of environmental approvals, regulatory risks, operational risks, reliance on key personnel, reserve and resource estimations, native title and title risks, foreign currency fluctuations and mining development, construction and commissioning risk. The production guidance in this presentation is subject to risks specific to IGO and of a general nature which may affect the future operating and financial performance of IGO.

Any references to Mineral Resource and Ore Reserve estimates should be read in conjunction with IGO's announcements dated 25 October 2013 and 28 February 2014 lodged with the ASX, which are available on the IGO website.

Tropicana Gold Mine – key facts

Location: 330 km ENE of Kalgoorlie in Western Australia

Ownership: AngloGold Ashanti Australia Ltd (70% and manager), Independence Group NL (30%)

Production first half 2014: 253,423 oz

Production Q1, 2014: 120,579 oz . AGA share 84,700 oz at a Total Cash Cost of US\$495/oz and AISC of \$694/oz

Mining: Conventional open cut

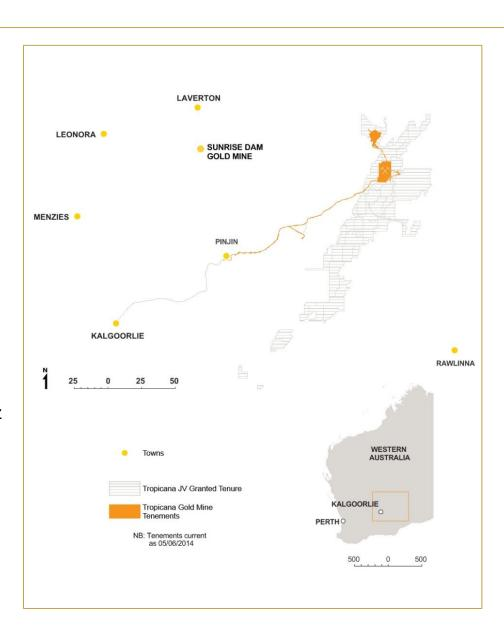
Processing: Crushing, HPGR, milling, CIL

Ore Reserve* (as at December 31, 2013): 3.76Moz

Mineral Resources* (as at December 31, 2013): 7.72Moz



^{*} Please see Mineral Reserves and Ore Resources 2013 Report at <u>www.anglogoldashanti.com</u> for relevant competent persons report and JORC detail.



Tropicana Management Team



Tropicana history

- Discovered August 2005
- Project approval November 2010
- New road (220 km from Pinjin to site) completed late 2011
- Sealed airstrip completed mid 2012
- Open pit mining started July 2012
- Plant commissioned Sept 2013, ahead of schedule and on budget



Tropicana ramp-up

Ramp-up

- 95% availability (design) achieved in March 2013
- Achieving throughput rate > 5.8
 Mtpa (nameplate)

Recovery

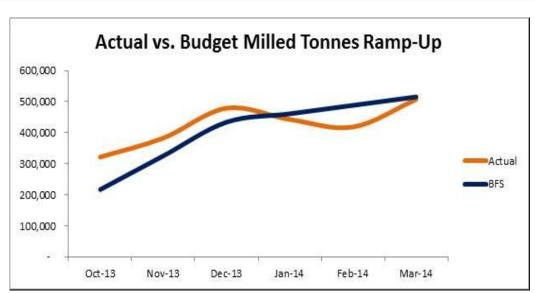
 Consistent with Bankable Feasibility Study

Plant cost

In line with estimates

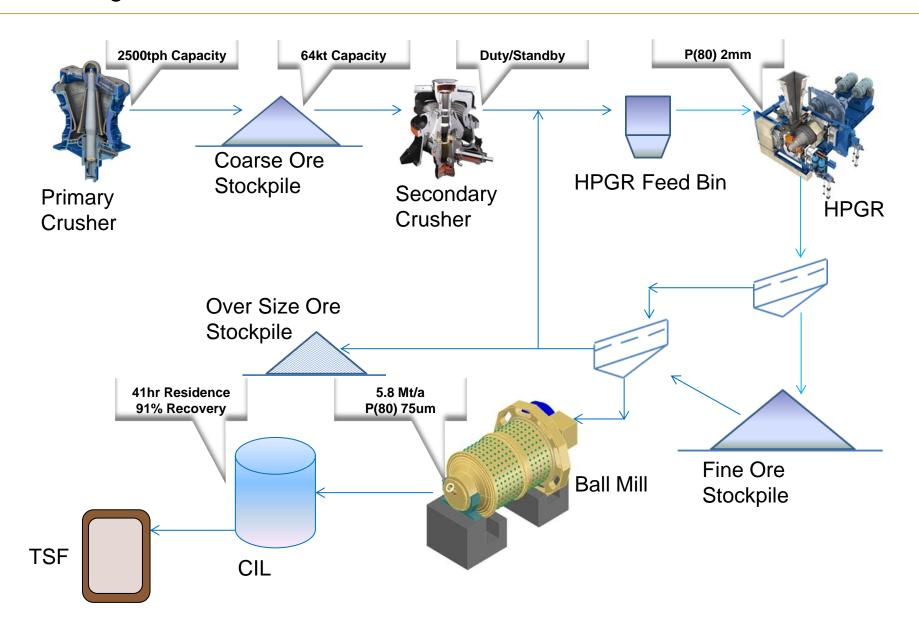
Production Q1, 2014

In line with budget





Processing flowsheet



Mining

Macmahon Mining Contract

- Load and haul
- ► Drill and blast
- ► Grade control (Wallis Drilling)
- ► Crusher feed

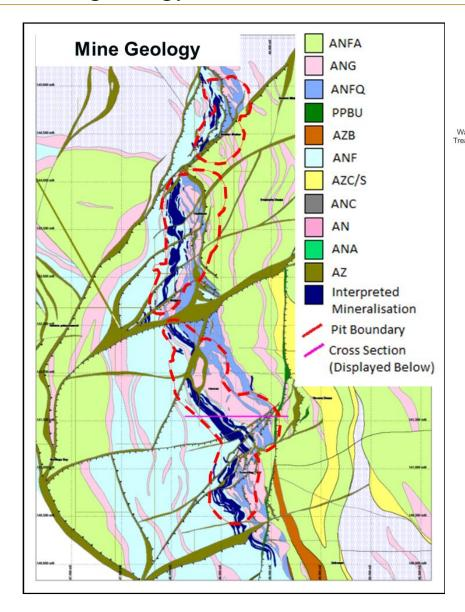
- Short term planning
- MineStar FMS operation
- Bulk and selective mining
- ▶ Bulk TSF lifts
- Carey Mining (indigenous labour/equipment)

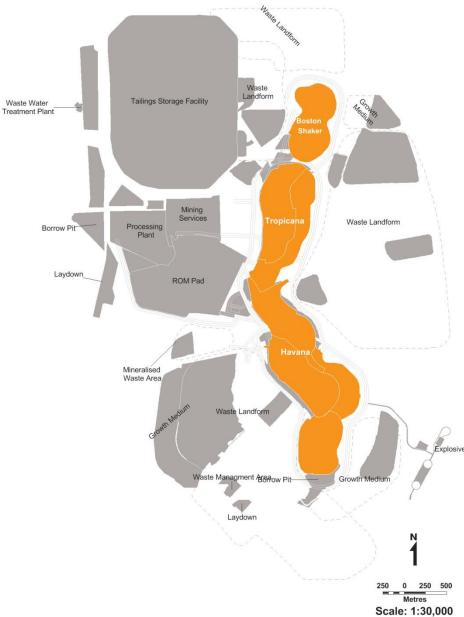
Form of Contract

- ► Alliance structure working together to maximise productivity and resolve issues
- Schedule of rates with annual re-price based on open-book cost model

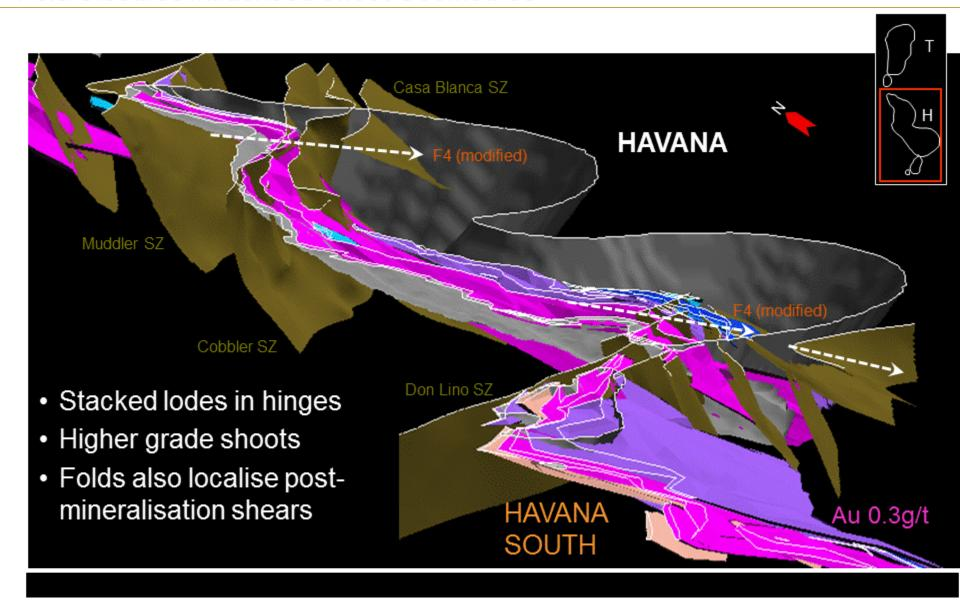


Mine geology

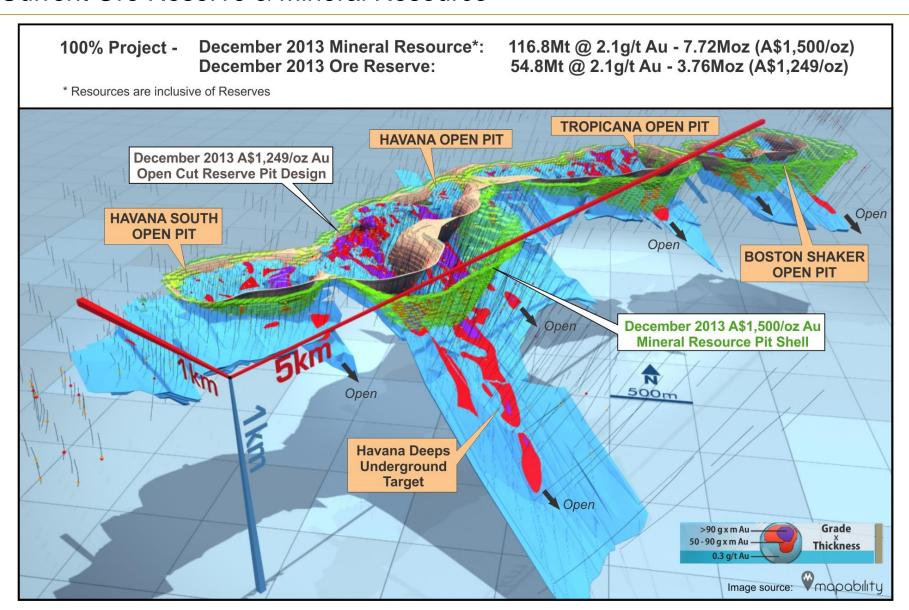




Fold Closures Influenced Shoot Geometries

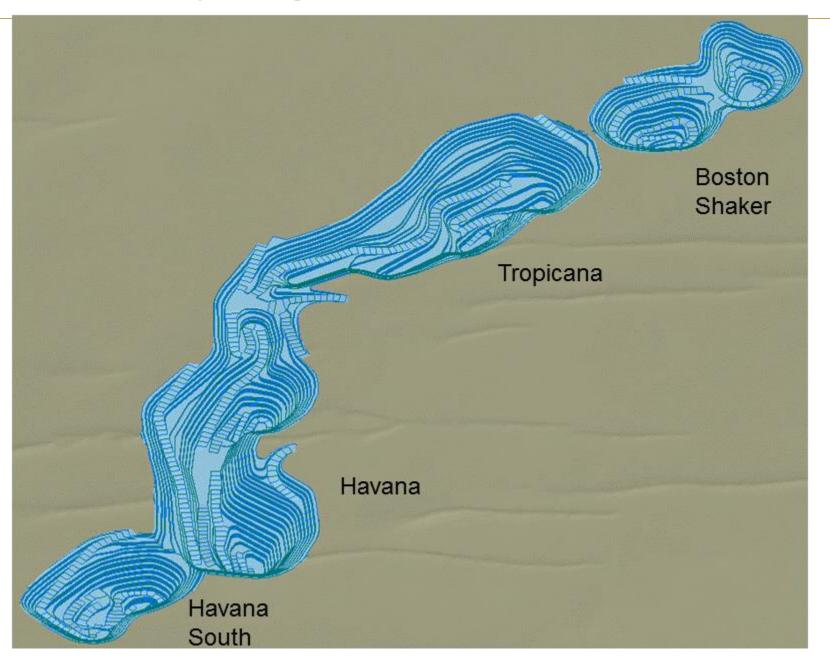


Current Ore Reserve & Mineral Resource*

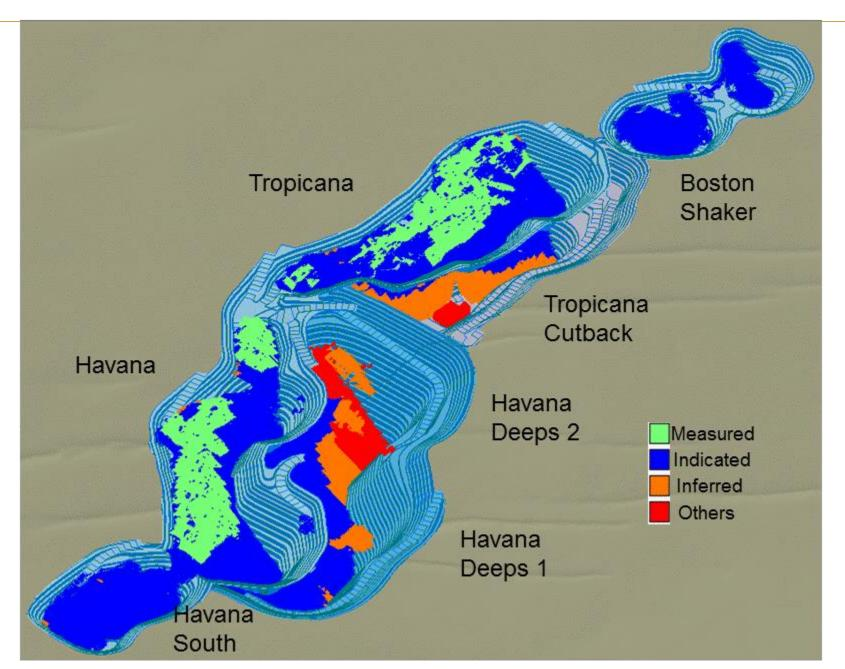


^{*} Please see Mineral Reserves and Ore Resources 2013 Report at <u>www.anglogoldashanti.com</u> for relevant competent persons report and JORC detail.


Current Life of Mine pit design

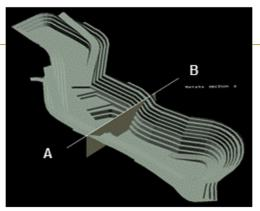


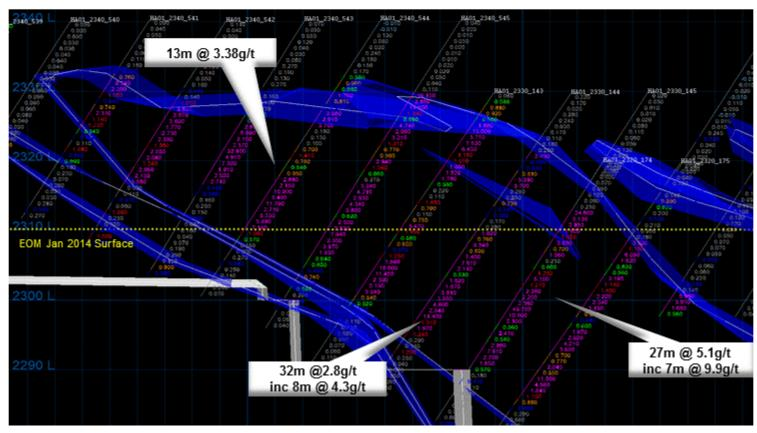
Potential expansion



Havana grade control drilling

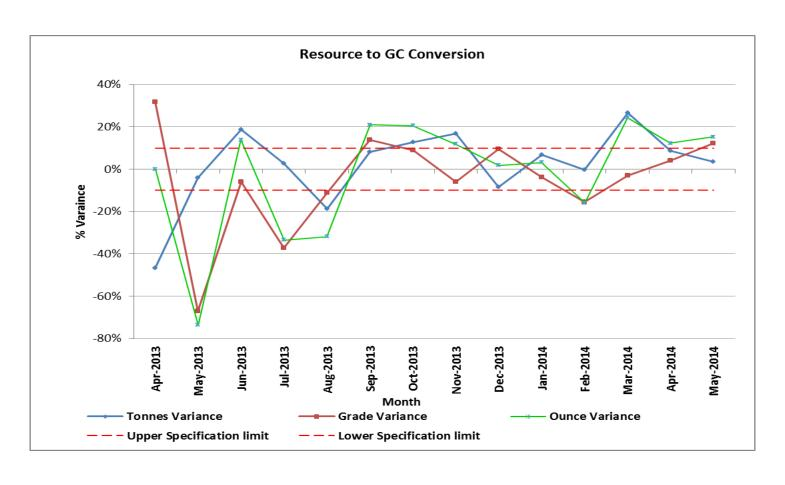




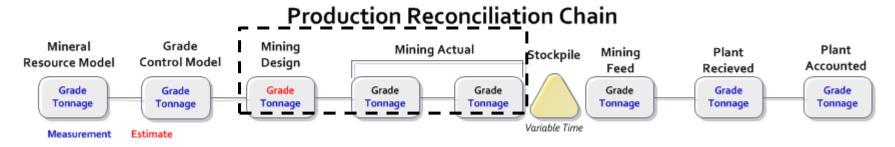


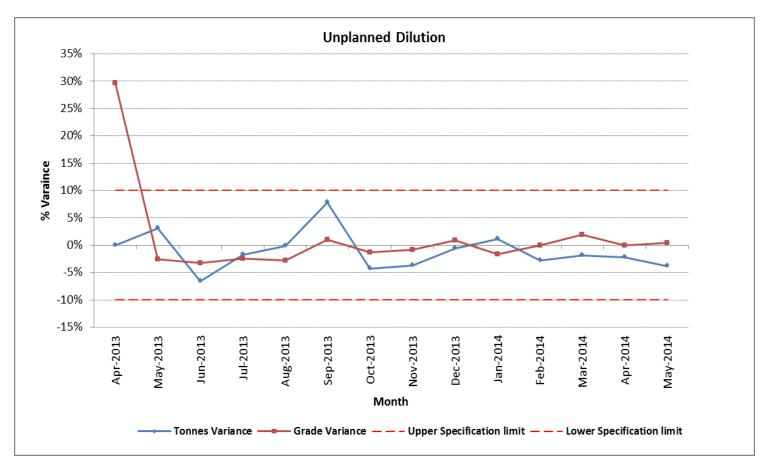
Monthly Global Resource to Grade Control Reconciliation



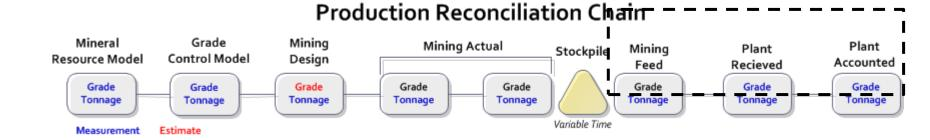


Monthly Unplanned Dilution

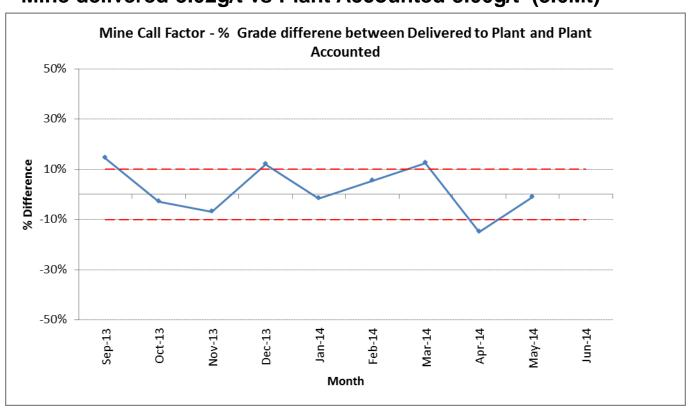




Mine Call Factor

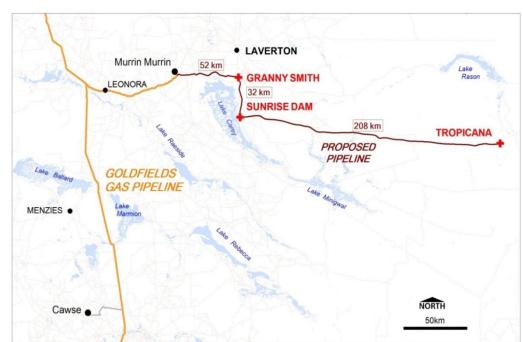


Mine delivered 3.02g/t vs Plant Accounted 3.00g/t (3.6Mt)



Gas pipeline project

- Improved domestic gas supply and pricing = window of opportunity
- Gas removes exposure to diesel price volatility, reduces unit costs and ensures continuity of supply
- If approved, first gas would be delivered in January 2016







AGA Australia



ANGLOGOLD ASHANTI AUSTRALIA

EXPLORATION

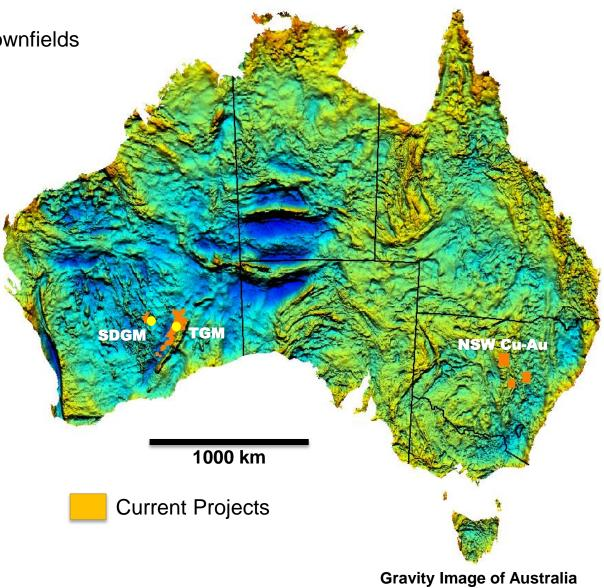


Australian exploration footprint

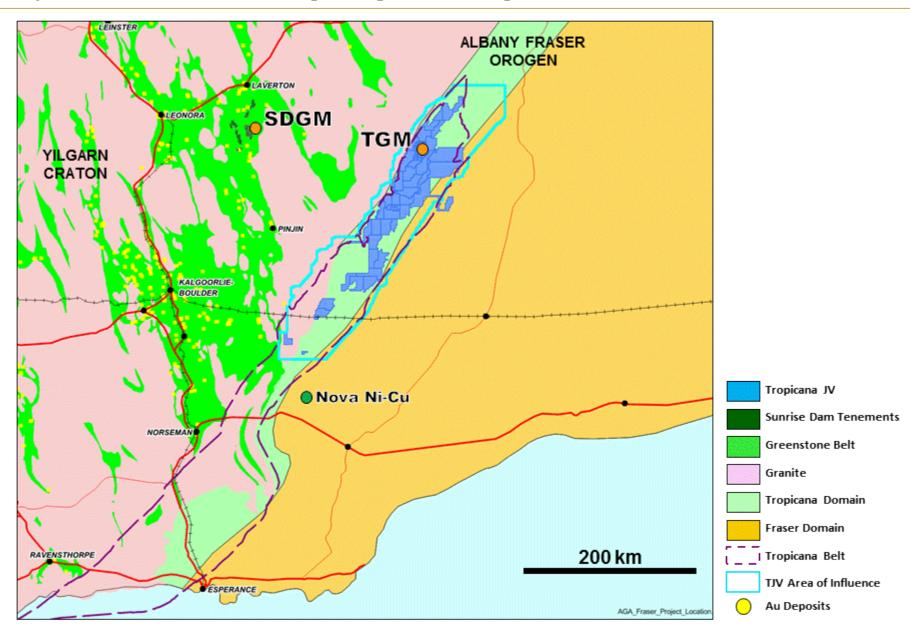
Tropicana Greenfields & Brownfields

Sunrise Dam – Brownfields

NSW - Greenfields



Tropicana & Sunrise Dam geological setting



Tropicana exploration footprint

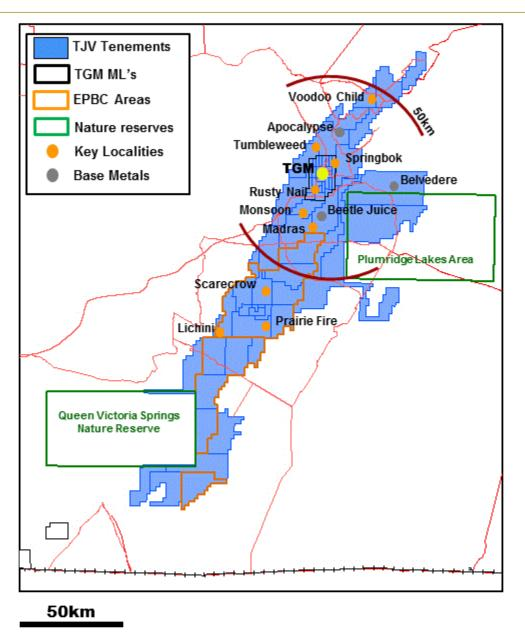
Approx. 8,000km² tenement footprint.

Exploration strategy comprises 3 key planks:

- New 3Moz Au stand-alone discovery
- 1Moz Au discovery within 50km of TGM
- Extension of TGM resource base

Access to EPBC areas secured in Q1 2013, allowing exploration to commence in essentially unexplored terrane.

Opportunities to add value through potential base metals targets.



Tropicana exploration

 Advances in geological understanding from geophysical, geochemical and drilling datasets combine to highlight key geological domains.

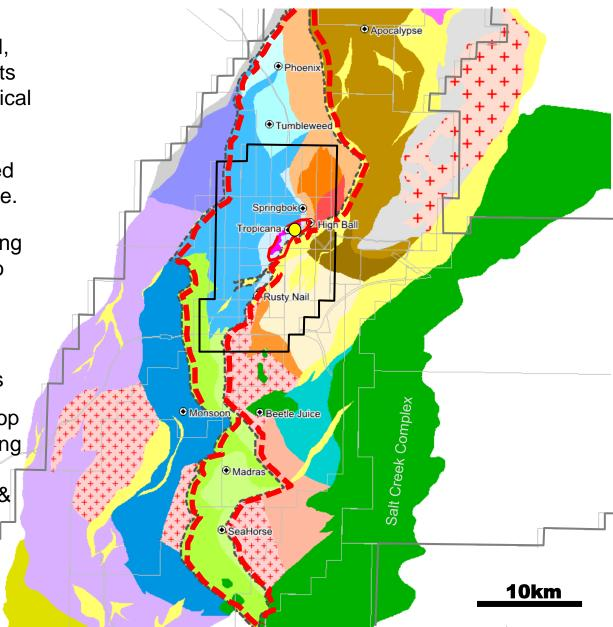
 Madras (south) and Tumbleweed (north) domains very prospective.

 Outside TGM ML's in 2014 drilling focussed within core domains to progress key targets.

TGM ML's:

Drill testing of select targets

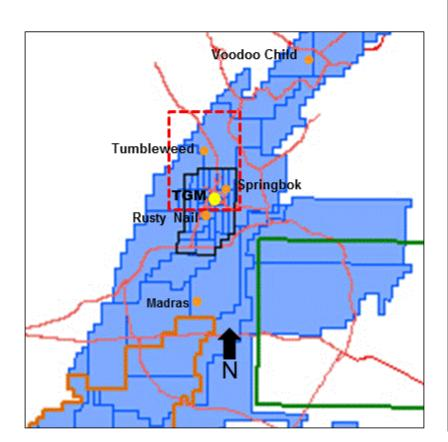
 3D seismic survey to develop step change in understanding geometries, late faults and targeting shoot extensions & new mineralised shoots.

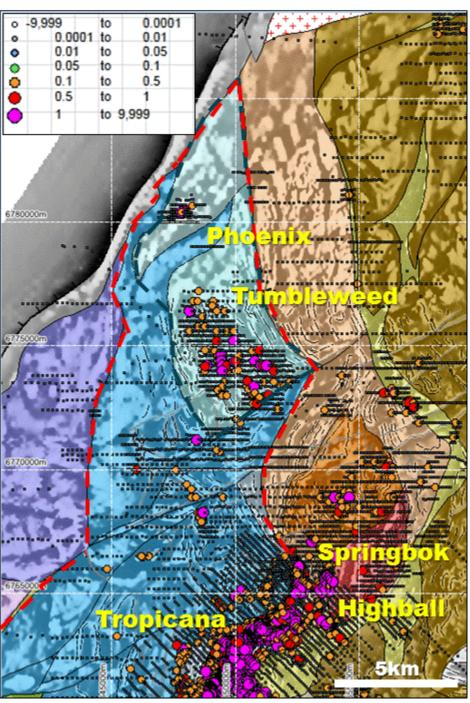




Tumbleweed – Phoenix Domain

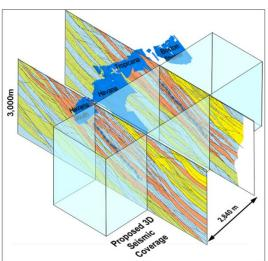
- Prospectivity of domain clearly highlighted by drilling (aircore + limited RC) in conjunction with updated geological interpretations
- Aircore and RC-diamond drilling continuing.

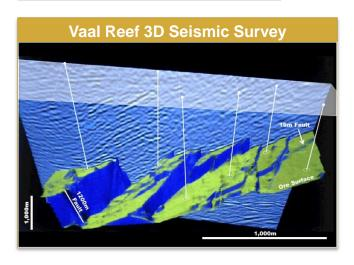


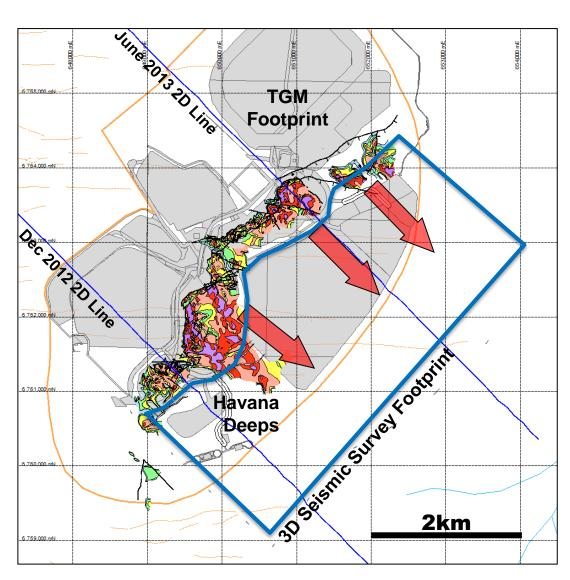


Tropicana Mine 3D Seismic Survey

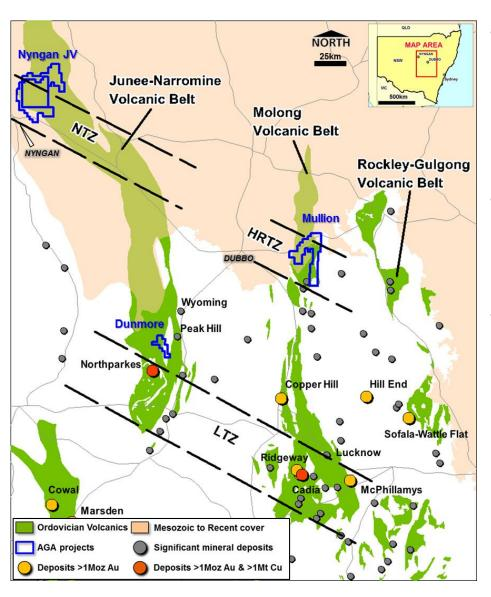
Two previous seismic lines at TGM interpreted to image mineralisation at depth (down to 2km)







NSW exploration projects



- New South Wales Macquarie Arc porphyry Cu-Au belts host significant Au and Cu-Au deposits.
 - Cadia-Ridgeway: 56.2 Moz Au & 10.7 Mt Cu
 - Northparkes: 4.3 Moz Au & 3.0 Mt Cu
 - Lake Cowal: 5.8 Moz Au
- Major porphyry gold-copper deposits in the Macquarie Arc appear to be controlled by key WNW structural breaks (Transverse Zones)
- Mix of 100% AGA and JV tenements targeting favourable tectonic settings and prospective stratigraphy.