



IGO Limited FY20 Results Presentation

27 August 2020

## **Cautionary Statements & Disclaimer**

- This presentation has been prepared by IGO Limited ("IGO") (ABN 46 092 786 304). It should not be considered as an offer or invitation to subscribe for, purchase or sell any securities in IGO or as an inducement to make an offer or invitation with respect to those securities in any jurisdiction.
- This presentation contains general summary information about IGO. The information, opinions or conclusions expressed in the course of this presentation should be read in conjunction with IGO's other periodic and continuous disclosure announcements lodged with the ASX, which are available on the IGO website. No representation or warranty, express or implied, is made in relation to the fairness, accuracy or completeness of the information, opinions and conclusions expressed in this presentation. This presentation should not be relied upon as a recommendation or forecast by IGO.
- This presentation contains forward looking information regarding future events, conditions, circumstances and the future financial performance of IGO. Often, but not always, forward looking statements can be identified by the use of forward looking words such as "may", "will", "expect", "intend", "plan", "estimate", "anticipate", "continue" and "guidance", or other similar words and may include statements regarding plans, strategies and objectives of management, anticipated production or construction commencement dates and expected costs or production outputs. These forward-looking statements are not a guarantee, assurance or prediction of future performance and involve known and unknown risks, uncertainties and other factors, many of which are beyond IGO's control, which may cause actual results and developments to differ materially from those expressed or implied. Further details of these risks are set out below. All references to future production and production guidance made in relation to IGO are subject to the completion of all necessary feasibility studies, permit applications and approvals, construction, financing arrangements and access to the necessary infrastructure, amongst other things. Where such a reference is made, it should be read subject to this paragraph and in conjunction with further information about the Mineral Resources and Ore Reserves, as well as any Competent Persons' Statements included in IGO's periodic and continuous disclosure announcements lodged with the ASX. Forward looking statements only apply at the date of this presentation. Subject to any continuing obligations under applicable law or any relevant stock exchange listing rules, in providing this information IGO does not undertake any obligation to publicly update or revise any of the forward looking statements or to advise of any change in events, conditions or circumstances on which any such statement is based. IGO cautions against reliance on any forward-looking statement or guidance, particularly in light of the current
- There are a number of risks specific to IGO and of a general nature which may affect the future operating and financial performance of IGO and the value of an investment in IGO including and not limited to economic conditions, stock market fluctuations, commodity demand and price movements, access to infrastructure, timing of environmental approvals, regulatory risks, operational risks, reliance on key personnel, reserve and resource estimations, native title and title risks, foreign currency fluctuations and mining development, construction and commissioning risk. The production guidance in this presentation is subject to risks specific to IGO and of a general nature which may affect the future operating and financial performance of IGO.
- All currency amounts in Australian Dollars unless otherwise noted.
- Net Debt is outstanding debt less cash balances and Net Cash is cash balance less outstanding debt.
- Cash Costs are reported inclusive of Royalties and after by-product credits on per unit of payable metal basis, unless otherwise stated.
- IGO reports All-in Sustaining Costs (AISC) per ounce of gold for its 30% interest in the Tropicana Gold Mine using the World Gold Council guidelines for AISC. The World Gold Council guidelines publication was released via press release on 27 June 2013 and is available from the World Gold Council's website.
- Underlying EBITDA is a non-IFRS measure and comprises net profit or loss after tax, adjusted to exclude tax expense, finance costs, interest income, asset impairments, gain/loss on sale of subsidiary, redundancy and restructuring costs, depreciation and amortisation, and once-off transaction costs.
- Free Cash Flow comprises Net Cash Flow from Operating Activities and Net Cash Flow from Investing Activities. Underlying adjustments exclude acquisition costs, proceeds from investment sales and payments for investments and mineral interests.

## **Competent Person's Statements**



- Any references to IGO Mineral Resource and Ore Reserve estimates should be read in conjunction with IGO's Annual Update of Exploration Results, Mineral Resources and Ore Reserves dated 30 January 2020 (Annual Statement) and lodged with the ASX for which Competent Persons' consents were obtained, which is also available on the IGO website.
- The Company confirms that it is not aware of any new information or data that materially affects the information included in the original ASX announcement released 30 January 2020 and, (i) in the case of estimates or Mineral Resources or Ore Reserves, that all material assumptions and technical parameters underpinning the estimates in the original ASX announcement continue to apply and have not materially changed, (ii) the Competent Person's consents remain in place for subsequent releases by the Company of the same information in the same form and context, until the consent is withdrawn or replaced by a subsequent report and accompanying consent, and (iii) the form and context in which the Competent Persons' findings are presented have not been materially modified from the original ASX announcement.



## **Our People**


#### Continuing focus on safety, wellbeing and engagement



Effectively managing impact of COVID-19 on our people, host communities and business

Safety Improvement Plan underway to deliver improved safety outcomes

Consistent high levels of employee engagement across the business



# **Making A Difference**

Focused on metals critical to enabling green energy

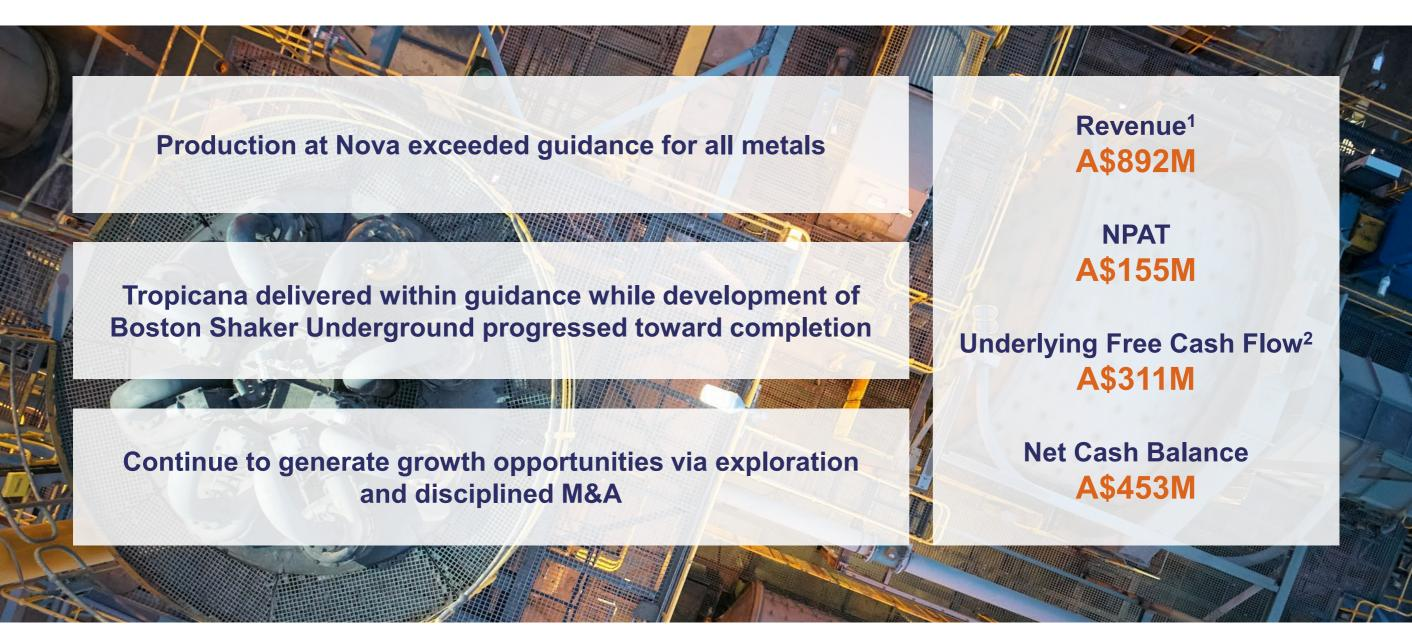




# **FY20 Highlights**

#### Consistent operational performance delivers record financial results





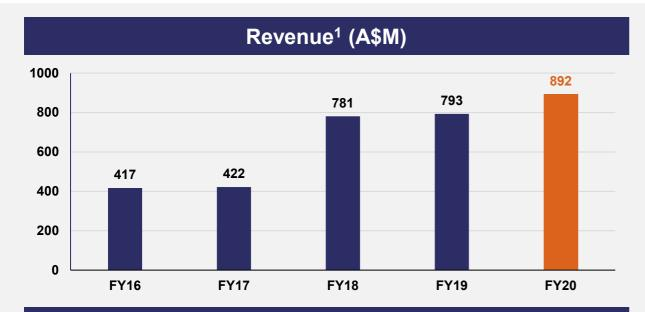
Revenue & Other Income

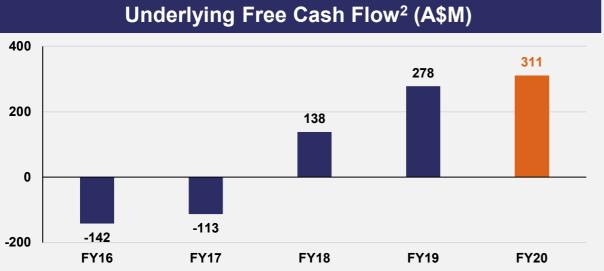
<sup>2)</sup> Free Cash Flow comprises Net Cash Flow from Operating Activities and Net cash Flow from Investing Activities. Refer to Cautionary Statements & Disclaimer – slide 2 for underlying adjustments

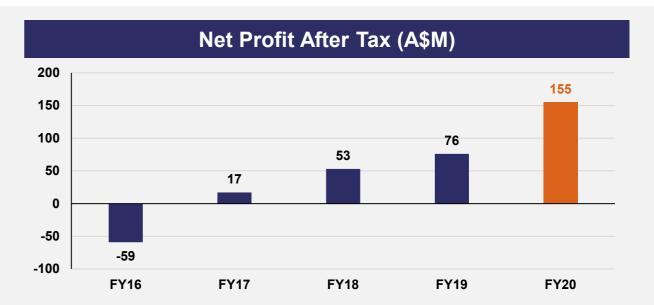
# **Financial Results Summary**

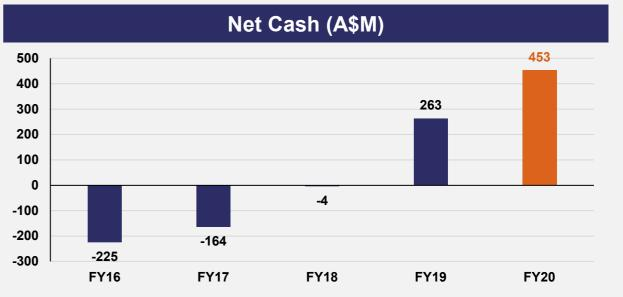
#### Sustained improvement across key metrics











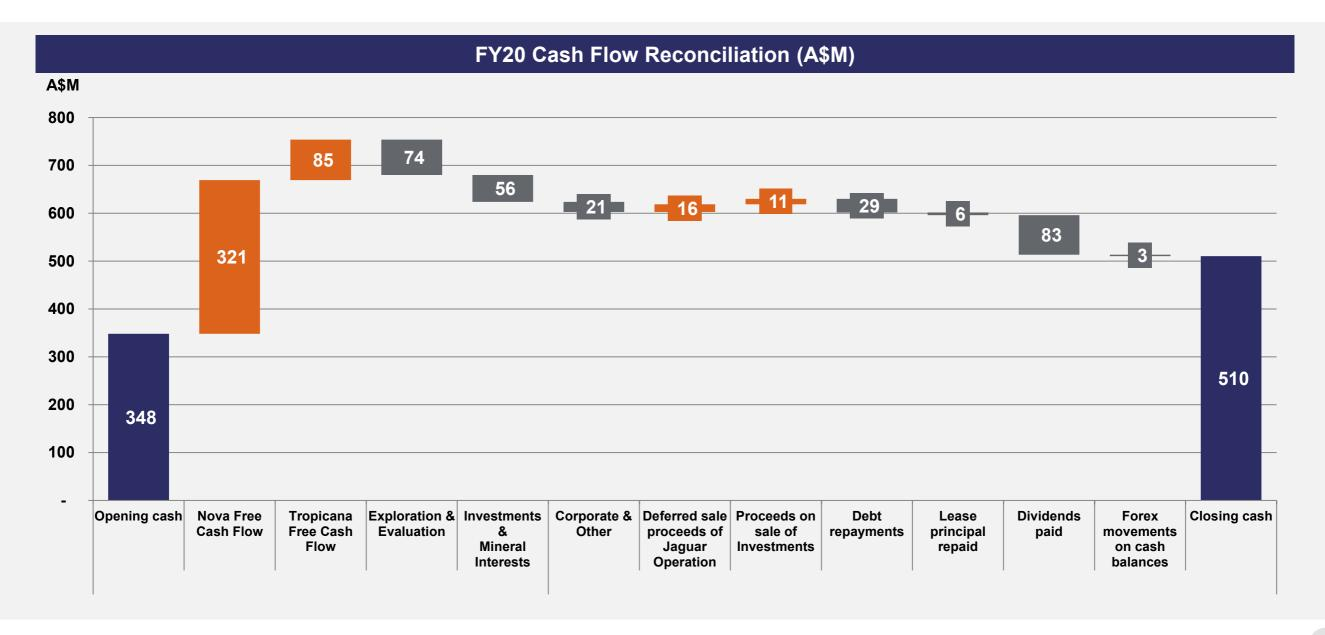
<sup>1)</sup> Revenue & Other Income

<sup>2)</sup> Free Cash Flow comprises Net Cash Flow from Operating Activities and Net cash Flow from Investing Activities. Refer to Cautionary Statements & Disclaimer – slide 2 for underlying adjustments

### **FY20 Cash Flow**

#### Nova performance drives strong build in cash balance

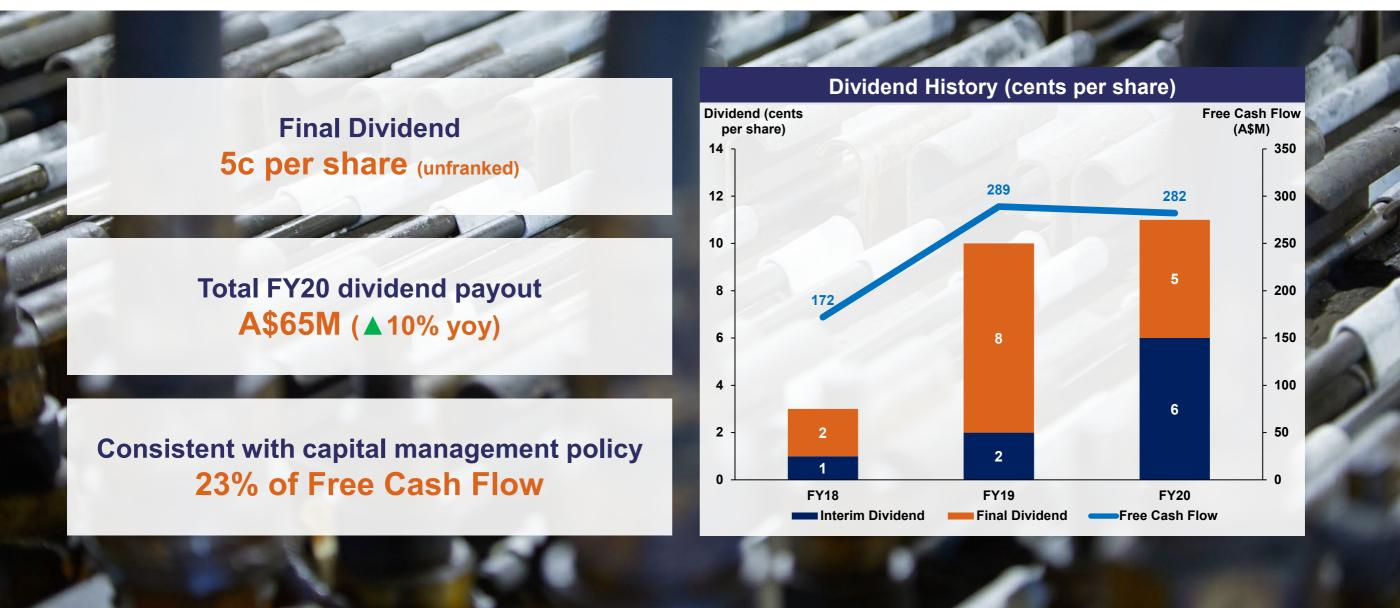




### **FY20 Dividend**

#### **Enduring commitment to provide cash returns to shareholders**

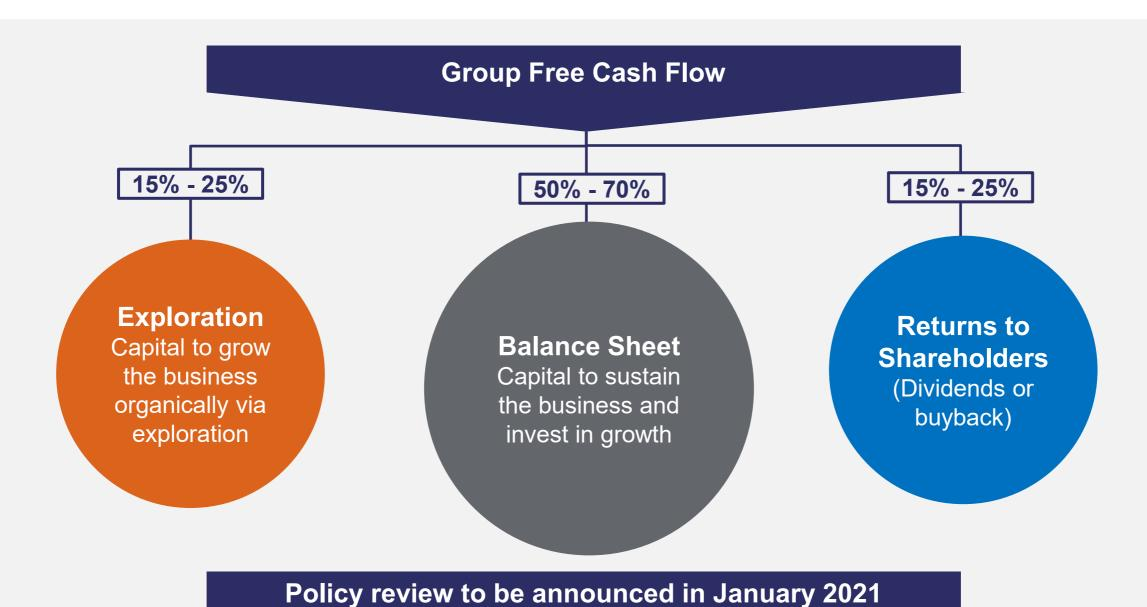




## **Capital Management**

Balanced approach to funding growth and returns to shareholders





### Nova

### **Strong performance across all key metrics**

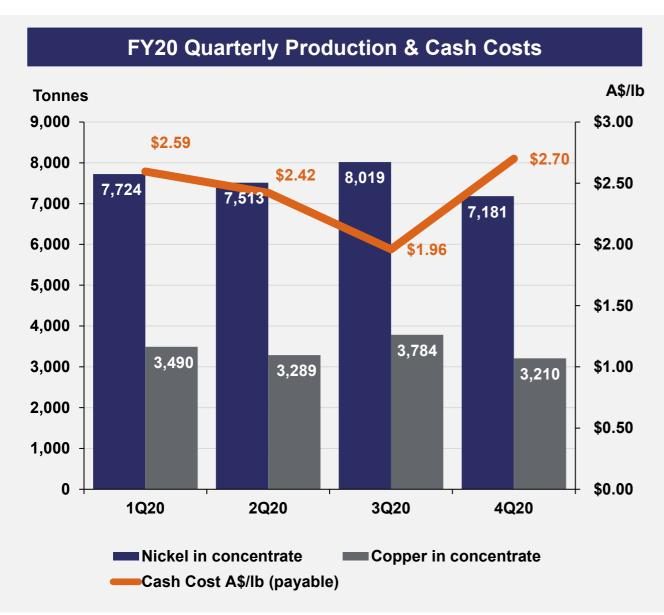


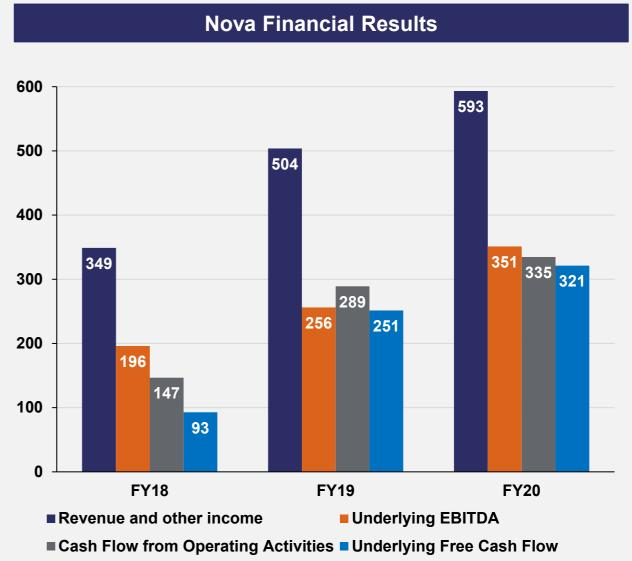


### Nova

### Record Nova financial results across all key metrics





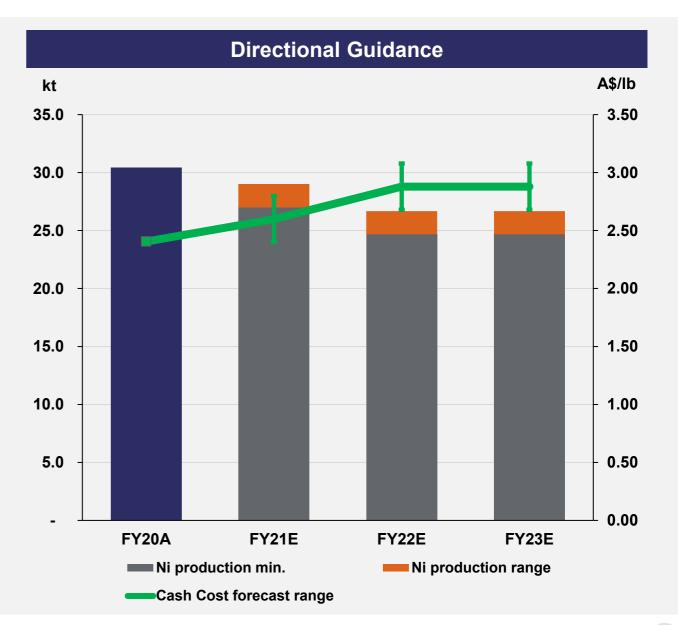


## Nova

### Forward production profile reflects planned lower mined grades



FY21	Guidance	
Metric	Units	FY21 Guidance
Nickel in concentrate	t	27,000 to 29,000
Copper in concentrate	t	11,000 to 12,500
Cobalt in concentrate	t	850 to 950
Cash cost (payable)	A\$/lb Ni	2.40 to 2.80
Sustaining/ improvement Capex	A\$M	18 to 20
Development Capex	A\$M	2 to 4



# **Tropicana**

FY20 production and costs within guidance range and strong EBITDA margin



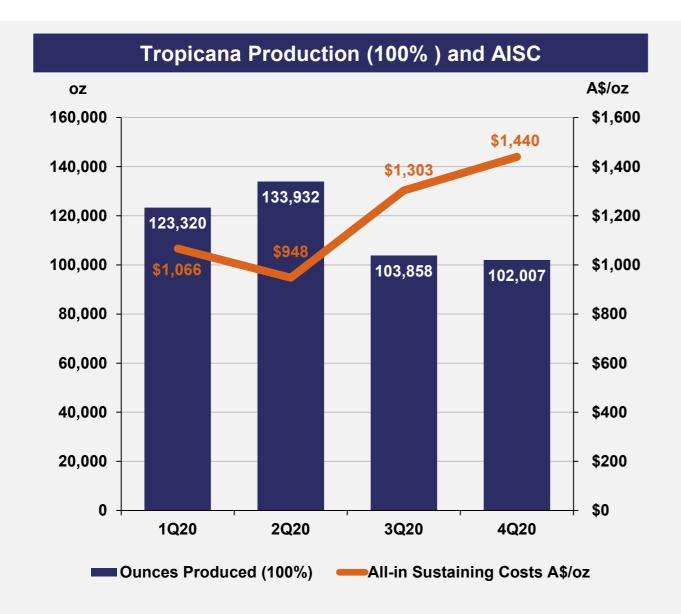


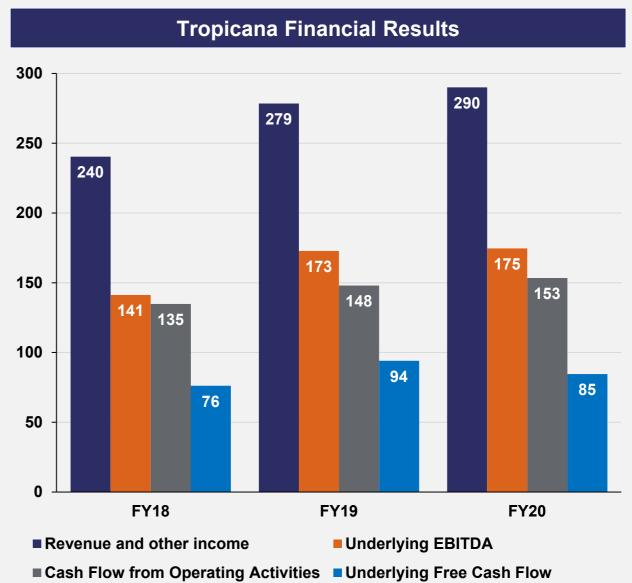
## **Tropicana**

#### **Record Tropicana financial results across most metrics**









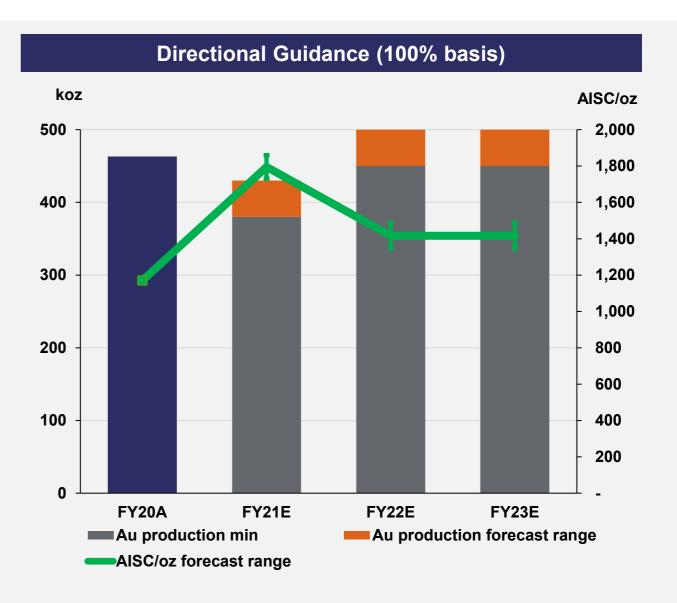
# **Tropicana**

### Lower YoY production in FY21 investment year before recovery in FY22





FY2	1 Guidanc	:e
Metric	Units	FY21 Guidance
Gold produced (100%)	koz	380 to 430
Gold Sold (IGO 30%)	koz	114 to 129
Cash cost	A\$/oz	1,040 to 1,120
AISC	A\$/oz	1,730 to 1,860
Sustaining/improvement (30%)	A\$M	11 to 16
Waste stripping (30%)	A\$M	65 to 70
Underground capex (30%)	A\$M	10 to 14



# **Growth Strategy**

Parallel focus on organic and inorganic growth

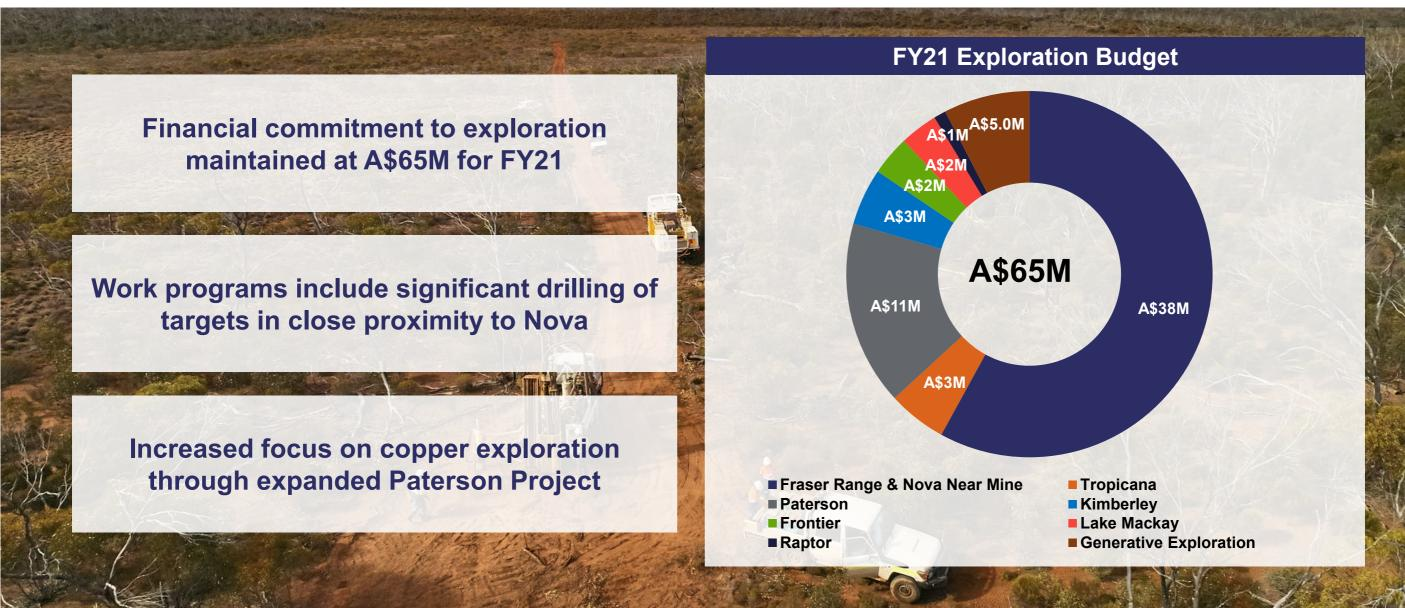




## **FY21 Exploration Guidance**

Organic growth through exploration remains a key pillar of our growth strategy





# **Exploration Portfolio**

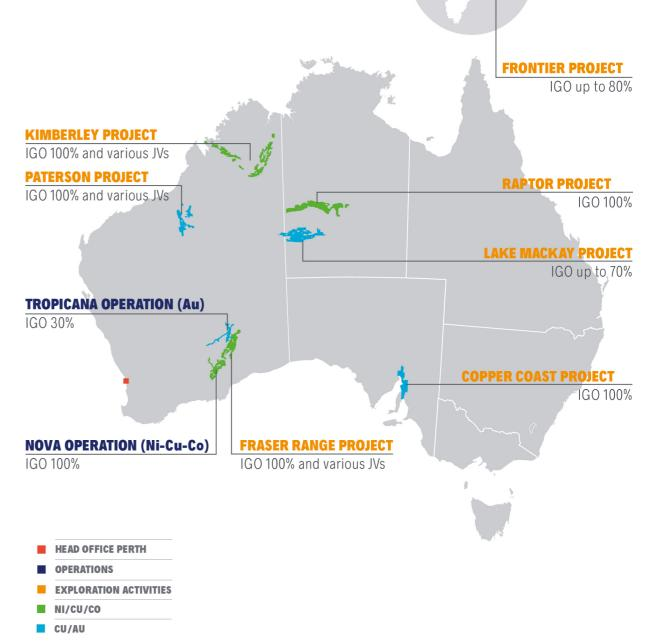
Expanded portfolio of quality, belt-scale nickel and copper opportunities



Focus on discovering deposits with scale and high value ore

Terranes and JV's selected due to potential to host multiple Tier-1 discoveries

Energised team, prospective portfolio and financial commitment to drive success



# **Our focus for FY21**

### **Enduring commitment to drive value for all our stakeholders**



Our People	Accelerating Growth	Operational Excellence		
Effective management of COVID-19	Active Exploration	Continued focus on being better		
Safety Improvement Plan	Transformative M&A	Technology driven business improvement		
Continued development and strengthening of our culture				



We believe in a world where people power makes amazing things happen. Where technology opens up new horizons and clean energy makes the planet a better place for every generation to come.

We are bold, passionate, fearless and fun – a smarter, kinder, more innovative company. Our work is making fundamental changes to the way communities all over the world grow, prosper and stay sustainable.

Our teams are finding and producing the specialist metals that will make energy storage mobile, efficient and effective enough to make long-term improvements to the lifestyle of hundreds of millions of people across the globe. How? New battery storage technology is finally unleashing the full potential of renewable energy by allowing power produced from sun, wind and other sources to be stored and used when and where it's needed.

This technology will impact future generations in ways we cannot yet imagine, improving people's quality of life and changing the way we live.

We believe in a green energy future and by delivering the metals needed for new age batteries, we are making it happen.

This is the IGO Difference.