INDEPENDENCE GROUP NL

PETER BRADFORD, MANAGING DIRECTOR AND CEO March 2016 Quarter Results Presentation 28 April 2016





Cautionary statements & disclaimer



- This presentation has been prepared by Independence Group NL ("IGO") (ABN 46 092 786 304). It should not be considered as an offer or invitation to subscribe for or purchase any securities in IGO or as an inducement to make an offer or invitation with respect to those securities in any jurisdiction.
- This presentation contains general summary information about IGO. The information, opinions or conclusions expressed in the course of this presentation should be read in conjunction with IGO's other periodic and continuous disclosure announcements lodged with the ASX, which are available on the IGO website. No representation or warranty, express or implied, is made in relation to the fairness, accuracy or completeness of the information, opinions and conclusions expressed in this presentation.
- This presentation includes forward looking information regarding future events, conditions, circumstances and the future financial performance of IGO. Often, but not always, forward looking statements can be identified by the use of forward looking words such as "may", "will", "expect", "intend", "plan", "estimate", "anticipate", "continue" and "guidance", or other similar words and may include statements regarding plans, strategies and objectives of management, anticipated production or construction commencement dates and expected costs or production outputs. Such forecasts, projections and information are not a guarantee of future performance and involve unknown risks and uncertainties, many of which are beyond IGO's control, which may cause actual results and developments to differ materially from those expressed or implied. Further details of these risks are set out below. All references to future production and production guidance made in relation to IGO are subject to the completion of all necessary feasibility studies, permit applications and approvals, construction, financing arrangements and access to the necessary infrastructure. Where such a reference is made, it should be read subject to this paragraph and in conjunction with further information about the Mineral Resources and Ore Reserves, as well as any Competent Persons' Statements included in periodic and continuous disclosure announcements lodged with the ASX. Forward looking statements in this presentation only apply at the date of issue. Subject to any continuing obligations under applicable law or any relevant stock exchange listing rules, in providing this information IGO does not undertake any obligation to publically update or revise any of the forward looking statements or to advise of any change in events, conditions or circumstances on which any such statement is based.
- There are a number of risks specific to IGO and of a general nature which may affect the future operating and financial performance of IGO and the value of an investment in IGO including and not limited to economic conditions, stock market fluctuations, commodity demand and price movements, access to infrastructure, timing of environmental approvals, regulatory risks, operational risks, reliance on key personnel, reserve and resource estimations, native title and title risks, foreign currency fluctuations and mining development, construction and commissioning risk. The production guidance in this presentation is subject to risks specific to IGO and of a general nature which may affect the future operating and financial performance of IGO.
- Any references to IGO Mineral Resource and Ore Reserve estimates, except the Nova Ore Reserve should be read in conjunction with IGO's 2015 Mineral Resource
 and Ore Reserve announcement dated 28 October 2015 and lodged with the ASX, which are available on the IGO website. The Nova Ore Reserve was updated
 during the optimisation study dated 14 December 2015 and lodged with the ASX, which is available in the IGO website.
- · All currency amounts in Australian Dollars unless otherwise noted.
- Cash Costs are reported inclusive of Royalties and after by-product credits on per unit of payable metal basis, unless otherwise stated
- IGO reports All-in Sustaining Costs (AISC) per ounce of gold for its 30% interest in the Tropicana Gold Mine using the World Gold Council guidelines for AISC. The World Gold Council guidelines publication was released via press release on 27th June 2013 and is available from the World Gold Council's website.
- Underlying EBITDA is a non-IFRS measure and comprises net profit or loss after tax, adjusted to exclude tax expense, finance costs, interest income, asset impairments, depreciation and amortisation, and once-off transaction costs.

March 2016 quarter highlights

igo

Leading Australian diversified mining company

Tropicana performance as planned during transition

- 30,311oz (IGO share) at a cash cost of \$837/oz and AISC of \$1,067/oz
- Significant investment in plant debottlenecking and Long Island study during the quarter

Long delivering to new plan with lower cost structure

1,933t contained Ni at a C1 cash cost of \$3.29/lb of payable Ni

Jaguar leadership team strengthened

- Brendan Moseley appointed as General Manager
- 9,680t Zn and 1,300t Cu at a C1 cash cost of \$0.70/lb of payable Zn

Nova construction remains on schedule and on budget

- Project 81% complete at quarter end with first concentrate production forecast for December 2016
- On time and on budget with \$200M capital spend remaining to complete project

Financial and Corporate

- Cash and bullion of \$40.8M and debt of \$240.0M at quarter end
- \$4.1M of operating cash flow for the quarter, which is after expenditure of \$4.0M on exploration
- Unaudited underlying EBITDA of \$28.7M and unaudited profit after tax of \$2.8M

Unaudited financial results

igo

Balance sheet remains robust

Unaudited (\$'million)	Q3FY16	Q2 FY16	Q3 FY15
Revenue	88.5	98.4	105.5
Underlying EBITDA ⁽¹⁾	28.7	29.3	53.3
Net Profit After Tax	2.8	(28.1)	19.8
Net Cash Flow From Operating Activities	4.1	15.9	40.5
Free Cash Flow ⁽²⁾	(61.8)	(59.2)	22.2
Cash (at end of period)	37.0	58.9	103.0
Marketable Securities (at end of period)	17.3	13.7	1.8
Refined bullion (at end of period)	3.8	0.7	6.8
Debt (at end of period)	240.0	200.1	1.1

¹⁾ Underlying EBITDA are non-IFRS measure (refer to Disclaimer page).

²⁾ Free Cash Flow comprises Net Cash Flow from Operating Activities and Net cash Flow from Investing Activities.

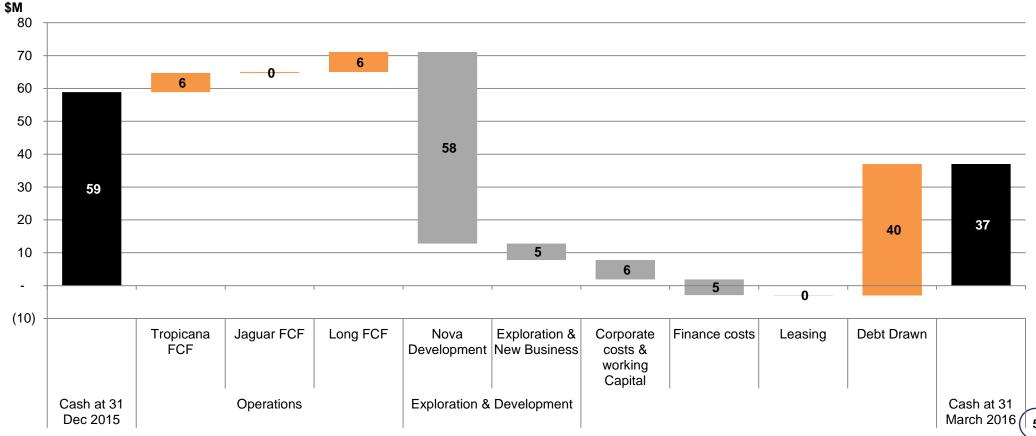
March quarter cash flow

igo

Continued discipline and focus on cash management

- As at 31 March \$200M capital spend remained to complete the Nova Project
- Undrawn debt facilities of \$310M out of a total of \$550M
- Continued Tropicana capital investment and implemented business changes at Jaguar
- Long benefiting from improved cash costs and \$5.6M receipts collected from December quarter
- Post the March quarter, cash flow of \$16M was realised from the sale of an equity investment

Cash flow



Hedging

igo

During the quarter a diesel hedging program was initiated

- Base diesel price⁽¹⁾ for 25% of diesel requirements hedged at
 - 36 cents per litre for FY2016
 - 40 cents per litre for FY2017
 - 45 cents per litre for FY2018
- Overall strategy to increase diesel hedging to cover 75% of IGO's forecast diesel usage
- Gold hedging remained unchanged

Hedging	As at date of this Report
Gold in FY2016 – Par Forwards	Avg. 3,530oz/mth to June 2016 at avg price of \$1,586/oz
Gold in FY2017 – Par Forwards	Avg. 5,050oz/mth to June 2017 at avg price of \$1,606/oz
Gold in FY2016 – Zero Cost Collars	Avg. 2,500oz/mth to June 2016 (range \$1,330 to \$1,569/oz)
Gold in FY2017 – Zero Cost Collars	Avg. 2,500oz/mth to Nov 2016 (range \$1,330 to \$1,593/oz)
Diesel in FY2016 – Swaps	Avg. 342,000L/mth to June 2016 at avg price of \$0.360/L
Diesel in FY2017 – Swaps	Avg. 655,000L/mth to June 2017 at avg price of \$0.405/L
Diesel in FY2018 – Swaps	Avg. 826,000L/mth to June 2018 at avg price of \$0.454L

Tropicana



igo

Transition to higher process rate at lower grade as planned

Gold production and costs

- 30,311oz gold produced and 30,555oz refined (IGO share)
- Cash costs of \$837/oz produced and AISC of \$1,067/oz sold

Mining

5.9M BCM mined and hauled ex-pit

Processing

- 1.63Mt processed at average grade of 2.17g/t and 88.4% recovery
- 6.5Mtpa rate achieved in the quarter at an average utilisation of 94%

Capital projects

- 10 out of 17 planned gas fired power generating sets commissioned
- Process plant debottlenecking activities, including construction of additional CIL tankage, continued

Near mine exploration

- 25km of RC and DDH drilling completed with continued positive results
- Interim exploration results update released during the quarter⁽¹⁾
- Resource update and Scoping Level Study expected H1FY17



Long

Reaping the benefits of restructuring

Production and costs

- 1,933t contained nickel produced
- Cash costs of \$3.29/lb payable Ni net of by-product credits and royalties

Underground mining

- 41,455t mined at an average grade of 4.67% Ni
- Mining for the quarter focussed on the Moran orebody

Cost reduction as business improvement continues


- Cash costs continued to fall during the quarter following implementation of business changes announced in September 2015 and January 2016
- Underlying earnings maintained quarter on quarter, despite lower production



Jaguar

Mined grades lower than plan due to mining sequence





Production and costs

- 9,680t Zn and 1,300t Cu produced in concentrates
- Cash cost of \$0.70/lb payable zinc net of by-product credits and royalties

Underground mining

Tonnes mined 126,705t

Processing

127,085t milled at average grade of 8.71% Zn and 1.24% Cu

Near mine exploration

- Drilling completed at the Arnage and Flying Spur lenses
- Mineral Resource update to be reported during June quarter

Leadership team strengthened

- Brendan Moseley appointed as General Manager
- Changes implemented in March 2016 to improve mining operational performance and generate stronger operational free cash flow

Nova overview

igo

Fully financed, in construction, on schedule and on budget

Overall

- Substantial progress made during quarter and project 81% complete at quarter end
- Project remains on track for commissioning in late 2016 and for production of first concentrates in December 2016

Infrastructure

- Aerodrome granted CASA certification
- 11kv overhead powerline is complete and is energised
- Power station stage 1 energisation complete
- All major concrete works complete, civil contractors demobilised

Underground development and drilling

- Mine development ahead of schedule with 3.8km development to 31 March 2016
- Swick Mining Services awarded underground drilling contract at Nova

Process plant construction

- Construction of the process plant is ahead of schedule and 61% complete
- Focus shifting to installation of piping and electricals
- Major long lead time items to be delivered to site by end of April 2016

Nova Project progress

Project currently on time and on budget









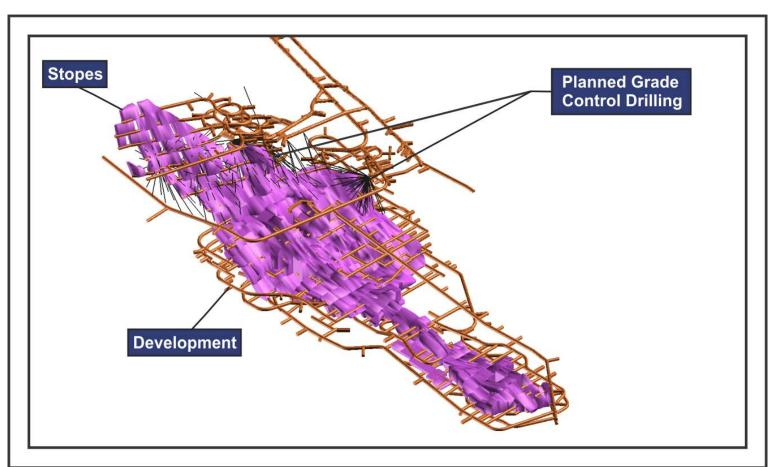


Nova underground drilling

igo

Commencement of grade control drilling in June quarter

- Swick mobilising to site in April 2016
- Primary objective is to grade control first year of ore production stopes for operational planning ahead of first production, grade control drilling will continue over the life of the mine
- Secondary objective is to drill test potential extensions around current Nova-Bollinger Mineral Resources
- Third objective is to test target areas and complete down hole EM for conductors below the Nova – Bollinger orebodies



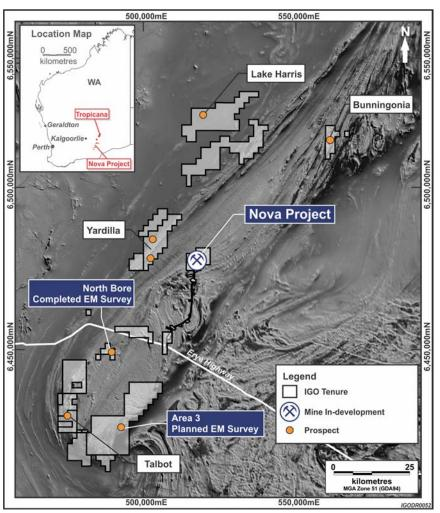
Fraser Range – Tropicana exploration



Base metal exploration underway across province

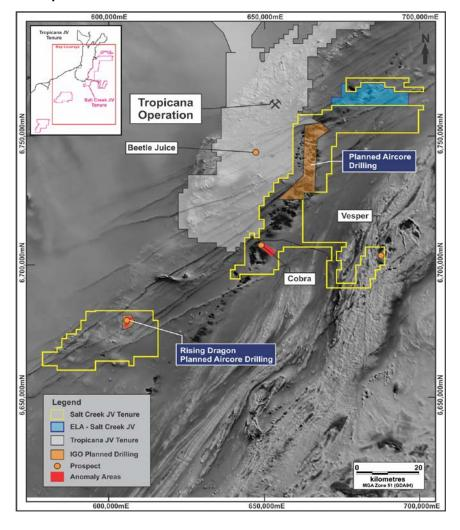
Nova regional

 Moving Loop EM has been completed at North Bore with ongoing surveys planned for southern Fraser Range in June quarter



Salt Creek

 Nickel sulphide targets under transported cover will be drill tested during the June quarter

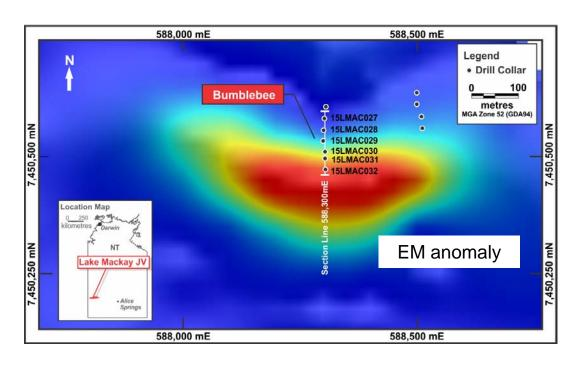


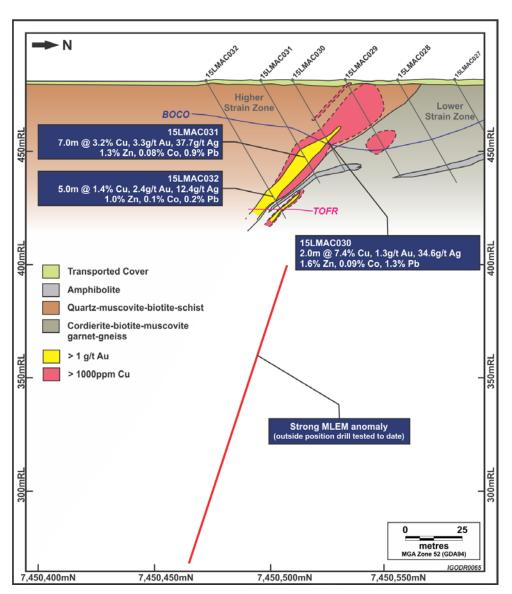
Lake Mackay exploration

Target defined at Bumblebee prospect

Drilling in June quarter

- A moving loop electromagnetic survey⁽¹⁾ (MLEM) has identified a conductive target at the Bumblebee prospect, located below initial drilling⁽²⁾ completed in late 2015
- This target will be tested in the June quarter with RC and diamond drilling





- 1) For details on Bumblebee MLEM survey see ABM Resources ASX release Geophysical Survey Results Enhance Bumblebee Prospect dated 23 March 2016
- 2) For details on Bumblebee drilling see ABM Resources ASX release Announcing the Bumblebee Gold-Copper-Silver-Lead-Zinc-Cobalt Discovery dated 6 October 2015

FY16 guidance

igo

Jaguar copper production trending to low end of guidance

Tropicana (IGO share)

- 129,000 to 141,000oz at average cash cost of \$680 to \$750/oz Au
- AISC of \$900 to \$950/oz Au sold
- Sustaining capex of \$14 to \$16M, stripping capex of \$18 to \$20M and exploration of \$9 to \$11M

Jaguar

- 38,000 to 40,000t Zn and 6,500 to 7,000t Cu in conc. at average cash cost of \$0.60 to \$0.70/lb Zn
- Sustaining capex of \$2 to \$3M, development of \$11 to \$13M and exploration of \$9 to \$10M

Long

- 8,500 to 9,000t contained Ni at average cash cost of \$3.50 to \$4.00/lb Ni
- Sustaining capex of \$2 to \$3M and exploration of \$8 to \$9M (up to suspension of exploration activities)

Nova

Total development cost of \$443M of which approximately \$240M spent to 31 March 2016

Greenfields Exploration

• \$6 to \$8M down from \$10 to \$12M on greenfields and generative exploration

Concluding comments

igo

Diversified mining company delivering cash flow and growth



Strong focus on cash management and operational performance

- Nova remains on schedule and on budget
- \$200M spend remaining to deliver Nova Project
- At quarter end \$310M debt remains undrawn from \$550M facility
- Strategic diesel hedging implemented to lock in competitive fuel pricing
- Leadership team strengthened at Jaguar
- Realising benefits of business changes implemented at Long

Outlook and catalysts for value recognition

- Continued progress at Tropicana to ramp up processing capacity to +7Mtpa
- Mineral Resource updates at Tropicana and Bentley
- Nova development milestones including mining of first ore in June quarter, commissioning late-2016 and production of first concentrate in December 2016
- Regional exploration ramping up through Fraser Range –Tropicana belt and at Lake Mackay in the Northern Territory

