

**INDEPENDENCE OVERVIEW - CORPORATE** 

113M shares & 1.7M staff options 27 Institutions with >0.5M shares

JP Morgan - 11.5M shares (10.1%) Barclays - 8.5M shares (6.9%) Orion - 7.5M shares (6.4%)

Cash & Net Receivables: \$127.5M

Daily turnover (6 month average) - 856,528

6.8M shares (6.1%)

\$51.5M \$0.44 / share (diluted)

Dec 07 - 12c final, Apr 08 - 5c interim

Directors & staff - 7%

NAB -

NPAT:

EPS: Dividend:

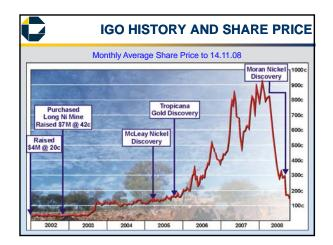
**Capital Structure:** 


Financials:

Sep 08 Financials:

Substantial shareholders:







## FORWARD LOOKING STATEMENTS


Certain oral and written statements contained or incorporated by reference in this presentation, including information as to the future financial or operating performance of the Company and its projects, constitute forward-looking statements. All statement, other than statements of historical fact, are forward-looking statements. The words "believe", "expect," anticipate", "contemplate", "target", "plan," "intend", "continue", "budge", "estimate", "may, "will", "schedule" and similar expressions identify forward-looking statements.

C

"budget", "estimate", "may", "will", "schedule" and similar expressions identify forward-looking statements. Forward-looking statements include, among other things, statements regarding targets, estimates and assumptions in respect of nickel, gold or other metal production and prices, operating costs and results, capital expenditures, mineral reserves and mineral resources and anticipated grades and results, capital expenditures, mineral reserves and mineral resources and anticipated grades and results. Forward-looking statements are necessarily based upon a number of estimates and assumptions related to future business, economic, market, political, social and other conditions that, while considered reasonable by the Company, are inherently subject to significant uncertainties and contingencies. Many known and unknown factors could cause actual events or results to differ materially from estimated or anticipated events or results reflected in such forward-looking statements. Such tators include, but are not limited to: competition; mineral prices; ability to meet additional flunding requirements; exploration, development and operating risks; uninsurable insks; uncertaindes inherent in ore reserve and resource estimates; dependence on third party smelling facilities; environmental regulation and liability, currency risks; effects of inflation on results of operations; lactors relating to tile to properties, native tile and aboriginal heritage issues; dependence to key personnel; and share price volatility and also include unanticipated and unsual events, many of which are beyond the Company's ability to control or predic.

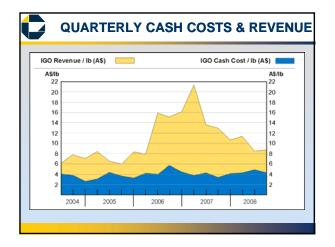
The Company disclaims any intent or obligation to update any forward-looking statements, whether as a result of new information, future events or results or otherwise. All forward-looking statement made in this presentation are qualified by the foregoing catulonary statements. Investors are cautioned that forwardlooking statements are not guarantees of future performance and, accordingly, not to put undue reliance on such statements.







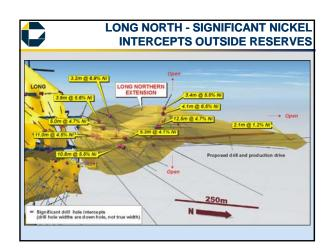


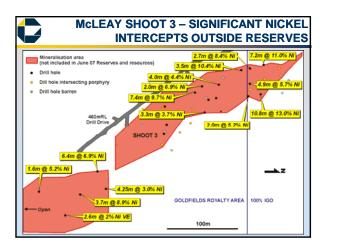
	2007/8 Budget	2007/8 Actual
Production	8,800-9,000 Ni t	9,275 Ni t
Grade	3.8% Ni	3.6% Ni
Cash Costs (payable)	A\$4.50-4.65/lb Ni	A\$4.12/lb Ni
	2008/9 Budget	
Production	8,400-8,800 Ni t	
Grade	3.6% Ni	
Cash Costs (payable)	A\$4.50-4.65/lb Ni	
Hedging	1,800 Ni t @ \$18,489 / t	
	Delivered @ 200Ni t / month to Jun	




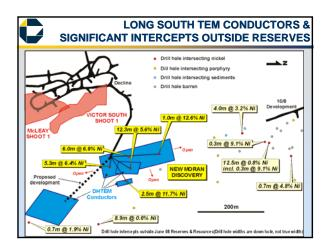


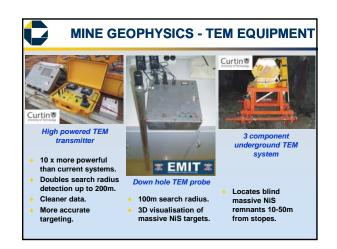


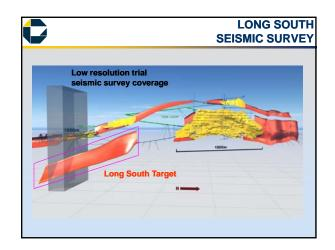





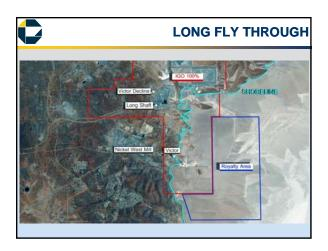








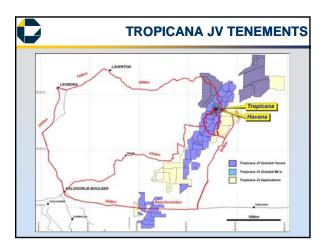


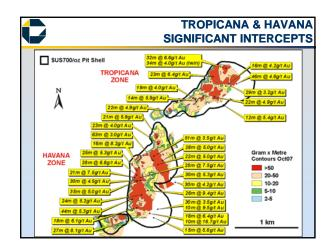


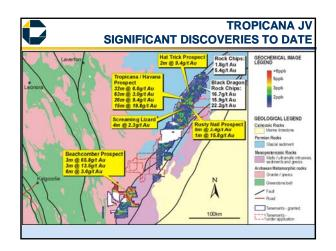


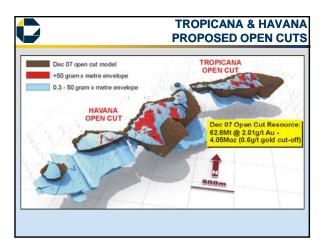


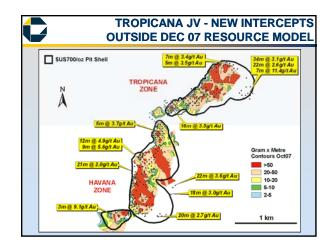


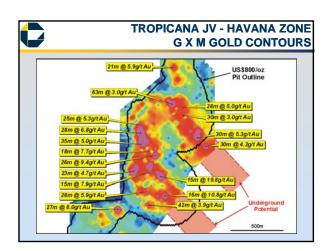


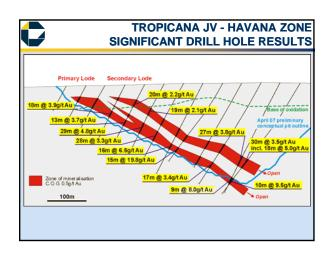




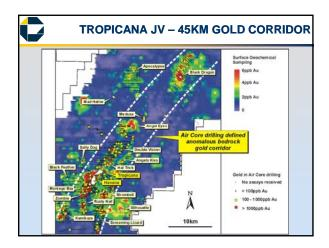


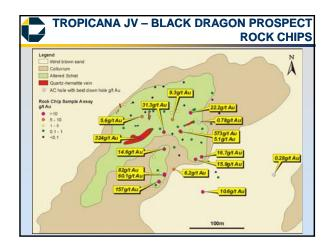






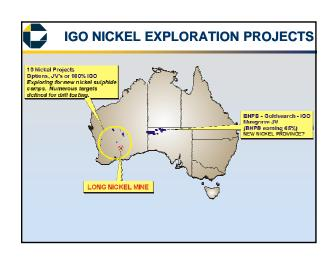
TROPICANA PRE-FEASIBILITY STATUS		
Open-cut Resource:	62.8M t @ 2.0g/t Au (4.05M oz Au) at Dec 07	
Open-cut Size:	Target – 10 years @ +300,000oz/y	
Drilling:	25m x 25m Reserves in-fill drilling and testing high-grade down plunge potential in progress	
Pit Design:	2 main open cuts	
Mill:	3.5 – 7.5Mt p/a	
Metallurgy:	Free milling – 91% recovery	
Water:	Large aquifer discovered	
Flora & Fauna:	No major issues envisaged	
Ethnographic:	No major issues envisaged	
Tenure:	Mining leases granted	



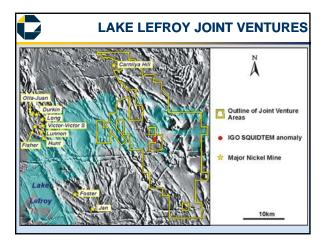





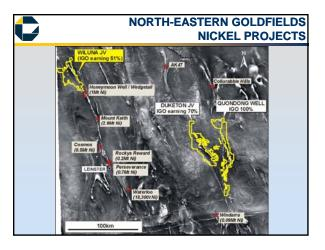


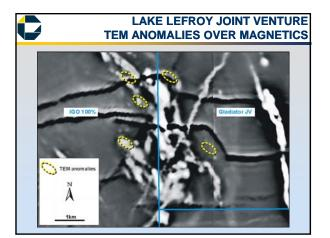


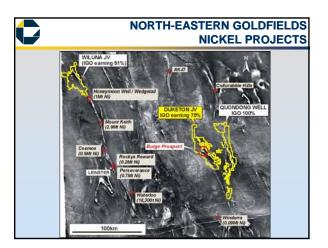
Small, well resourced, highly motivated exploration team










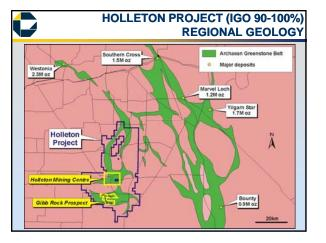


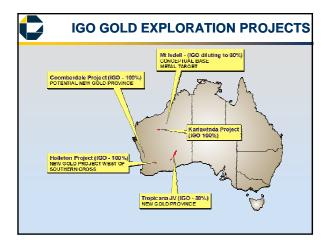


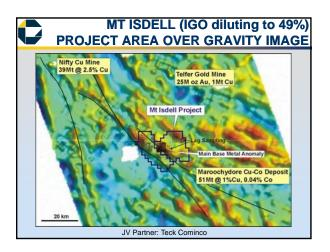





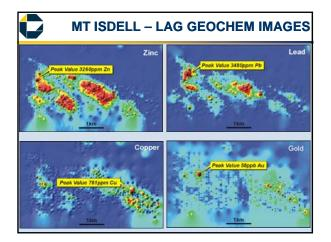


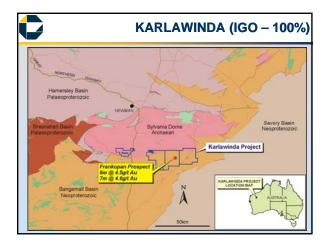
















Note: The information in this report that relates to Exploration Results, Mineral Resources or Ore Reserves is based on information compiled by Mr Christopher M Bonwick who is a full-time employee of the Company and is a member of the Australasian Institute of Mining and Metallurgy. Christopher Bonwick has sufficient experience which is relevant to the style of mineralisation and type of deposit under consideration and to the activity which he is undertaking to quality as a Competent Person as defined in the 2004 Edition of the 'Australasian Code for Reporting of Exploration Results, Mineral Resources and Ore Reserves'. Christopher Bonwick consents to the inclusion in the report of the matters based on his information in the form and context in which it appears.

C